#### **Table of Contents**

Chap	oter 1 Defin	ition a	nd Abbreviations for Physical Quantities	1
Chap	oter 2	of Ph	ysical Quantities	3
	Office	01111	ysical Quantities	0
Chan	oter 3			
		m of I	Jnits	22
	Syste	eni oi c	JIIIS	.23
Chan	oter 4			
Cnap				
	Gene	eral Ma	athematical Formulae	.27
	4.1	Algeb	ra	27
	4.2	Geom	etry	29
	4.3	Trigor	nometry	39
	4.4	Logari	ithm	40
	4.5		ients	
	4.6		lex Numbers	
Chap	ter 5			
•		oorin	g Concepts and Formulae	11
	5.1		icity	
	5.1		d Mechanics	
	J.Z	5.2.1	Newton's laws of motion	
		5.2.2	Linear Velocity And Acceleration	
		5.2.3	Force	
		5.2.4	Centripetal (Centrifugal) Force	
		5.2.5	Stress, Strain And Modulus Of Elasticity	
	5.3		nodynamics	
		5.3.1	Laws of Thermodynamics	
		5.3.2	Momentum	
		5.3.3	Impulse Elastic and Inelastic collision	
		5.3.4 5.3.5	Center of Mass	
		5.3.6	Angular Motion	

		5.3.7	Conditions of Equilibrium	65
		5.3.8	Gravity	66
		5.3.9	Vibrations & Waves	66
		5.3.10	Standing Waves	66
		5.3.11	Beats	66
		5.3.12	Temperature and Heat	67
		5.3.13	Ideal Gases	67
		5.3.14	Elastic Deformation	. 68
		5.3.15	Temperature Scales	. 68
		5.3.16	Sensible Heat Equation	. 68
		5.3.17	Editin Toda	
		5.3.18	Gas Laws	68
		5.3.19	Specific Heats Of Gases	69
		5.3.20	Efficiency of Heat Engines	. 70
		5.3.21	Heat Transfer by Conduction	.71
		5.3.22	Thermal Expansion of Solids	. 72
		5.3.23	Chemical Heating Value of a Fuel	.72
	5.4	Fluid N	Mechanics	77
		5.4.1	Discharge from an Orifice	. 77
		5.4.2	Bernoulli's Theory	
		5.4.3	Actual pipe dimensions	78
Chap	ter 6			
	Refer	ences		80
	61		lic Table of Elements	
	6.2			
	0.2	nesisi	or Color Coding	ΟI

## **Chapter 1**

## **Definition and Abbreviations for Physical Quantities**

Symbol Unit		Quantity
m	meter	Length
kg	kilogram	Mass
S	second	Time
Α	ampere	Electric current
K	kelvin	Thermodynamic temp
cd	candela	Luminous intensity

Quantity	Unit	Symbol	Equivalent
Plane angle	radian	rad	-
Force	newton	N	kg · m/s²
Work, energy	heat	joule	J⋅N⋅m
Power	watt	W	J/s
Frequency	hertz	Hz	s <sup>-1</sup>
Viscosity: kinematic	-	m²/s	10 c St (Centistoke)
Viscosity: Dynamic	-	Ns/m²	10 <sup>3</sup> cP (Centipoise)
Pressure		Pa or N/m²	pascal, Pa

Symbol	Prefix	Factor by which unit is multiplied
Т	Tera	10 <sup>12</sup>
G	Giga	10 <sup>9</sup>
М	Mega	10 <sup>6</sup>

Symbol	Prefix	Factor by which unit is multiplied
k	Kilo	10 <sup>3</sup>
h	Hecto	10 <sup>2</sup>
da	Deca	10
d	Deci	10-1
С	Centi	10-2
m	Milli	10-3
μ	Micro	10 <sup>-6</sup>
n	Nano	10 <sup>-9</sup>
р	Pico	10 <sup>-12</sup>

Quantity	Electrical unit	Symbol	Derived unit
Potential	Volt	V	W/A
Resistance	Ohm	Ω'	V/A
Charge	Coulomb	С	A·s
Capacitance	Farad	F	A·s/V
Electric field strength	-	V/m	-
Electric flux density	-	C/m <sup>2</sup>	-

Quantity	Magnetic unit	Symbol	Derived unit
Magnetic flux	Weber	Wb	$V \cdot s = N \cdot m/A$
Inductance	Henry	Н	$V \cdot s/A = N \cdot m/A^2$
Magnetic field strength	-	A/m	-
Magnetic flux density	Tesla	Т	$Wb/m^2 = (N)/(Am)$

## **Chapter 2**

## **Units of Physical Quantities**

Conversion Factors (general):
1 acre = 43,560 square feet
1 cubic foot = 7.5 gallons
1 foot = 0.305 meters
1 gallon = 3.79 liters
1 gallon = 8.34 pounds
1 grain per gallon = 17.1 mg/L
1 horsepower = 0.746 kilowatts
1 million gallons per day = 694 gallons per minute
1 pound = 0.454 kilograms
1 pound per square inch = 2.31 feet of water
Degrees Celsius = (Degrees Fahrenheit - 32) (5/9)
Degrees Fahrenheit = (Degrees Celsius) (9/5) + 32
1% = 10,000 mg/L

Name	To convert from	То	Multiply by	Divide by
Acceleration	ft/sec <sup>2</sup>	m/s <sup>2</sup>	0.3048	3.2810
Area	acre	m <sup>2</sup>	4047	2.471E-04
Area	ft <sup>2</sup>	m <sup>2</sup>	9.294E-02	10.7600
Area	hectare	m <sup>2</sup>	1.000E+04	1.000E-04
Area	in <sup>2</sup>	m <sup>2</sup>	6.452E-04	1550
Density	g/cm <sup>3</sup>	kg/m³	1000	1.000E-03
Density	lbm/ft <sup>3</sup>	kg/m³	16.02	6.243E-02
Density	lbm/in <sup>3</sup>	kg/m³	2.767E+04	3.614E-05

Name	To convert from	То	Multiply by	Divide by
Density	lb·s²/in⁴	kg/m³	1.069E+07	9.357E-08
Density	slug/ft <sup>3</sup>	kg/m³	515.40	1.940E-03
Energy	BTU	J	1055	9.478E-04
Energy	cal	J	4.1859	0.2389
Energy	erg	J	1.000E-07	1.000E+07
Energy	eV	J	1.602E-19	6.242E+18
Energy	Ft·lbf	J	1.3557	0.7376
Energy	kiloton TNT	J	4.187E+12	2.388E-13
Energy	KW∙hr	J	3.600E+06	2.778E-07
Energy	Megaton TNT	J	4.187E+15	2.388E-16
Force	Dyne	N	1.000E-05	1.000E+05
Force	Lbf	N	4.4484	0.2248
Force	Ozf	N	0.2780	3.5968
Heat capacity	BTU/lbm · °F	J/kg·°C	4188	2.388E-04
Heat transfer coefficient	BTU/hr·ft²·°F	W/m²·°C	5.6786	0.1761
Length	AU	m	1.496E+11	6.685E-12
Length	ft	m	0.3048	3.2810
Length	in	m	2.540E-02	39.3700
Length	mile	m	1609	6.214E-04
Length	Nautical mile	m	1853	5.397E-04
Length	parsec	m	3.085E+16	3.241E-17
Mass	amu	kg	1.661E-27	6.022E+26
Mass	lbm	kg	0.4535	2.2050
Mass	lb·s²/in	kg	1200.00	5.711E-03
Mass	slug	kg	14.59	6.853E-02
Mass flow rate	lbm/hr	kg/s	1.260E-04	7937

Name	To convert from	То	Multiply by	Divide by
Mass flow rate	lbm/sec	kg/s	0.4535	2.2050
Moment of inertia	ft·lb·s²	kg·m²	1.3557	0.7376
Moment of inertia	in·lb·s²	kg·m²	0.1130	8.8510
Moment of inertia	oz·in·s²	kg·m²	7.062E-03	141.60
Power	BTU/hr	W	0.2931	3.4120
Power	hp	W	745.71	1.341E-03
Power	tons of refrigeration	W	3516	2.844E-04
Pressure	bar	Pa	1.000E+05	1.000E-05
Pressure	dyne/cm²	Pa	0.1000	10.0000
Pressure	in. mercury	Pa	3377	2.961E-04
Pressure	in. water	Pa	248.82	4.019E-03
Pressure	kgf/cm <sup>2</sup>	Pa	9.807E+04	1.020E-05
Pressure	lbf/ft²	Pa	47.89	2.088E-02
Pressure	lbf/in <sup>2</sup>	Pa	6897	1.450E-04
Pressure	mbar	Pa	100.00	1.000E-02
Pressure	microns mercury	Pa	0.1333	7.501
Pressure	mm mercury	Pa	133.3	7.501E-03
Pressure	std atm	Pa	1.013E+05	9.869E-06
Specific heat	BTU/lbm·°F	J/kg·°C	4186	2.389E-04
Specific heat	cal/g·°C	J/kg·°C	4186	2.389E-04
Temperature	°F	°C	0.5556	1.8000
Thermal conductivity	BTU/hr·ft·°F	W/m·°C	1.7307	0.5778
Thermal conductivity	BTU·in/hr·ft²·°F	W/m·°C	0.1442	6.9340
Thermal conductivity	cal/cm·s·°C	W/m·°C	418.60	2.389E-03
Thermal conductivity	cal/ft·hr·°F	W/m·°C	6.867E-03	145.62
Time	day	S	8.640E+04	1.157E-05

Name	To convert from	То	Multiply by	Divide by
Time	sidereal year	S	3.156E+07	3.169E-08
Torque	ft·lbf	N∙m	1.3557	0.7376
Torque	in∙lbf	N∙m	0.1130	8.8504
Torque	In·ozf	N∙m	7.062E-03	141.61
Velocity	ft/min	m/s	5.079E-03	196.90
Velocity	ft/s	m/s	0.3048	3.2810
Velocity	Km/hr	m/s	0.2778	3.6000
Velocity	miles/hr	m/s	0.4470	2.2370
Viscosity – absolute	centipose	N·s/m <sup>2</sup>	1.000E-03	1000
Viscosity – absolute	g/cm·s	N·s/m <sup>2</sup>	0.1000	10
Viscosity – absolute	lbf/ft²⋅s	N·s/m <sup>2</sup>	47.87	2.089E-02
Viscosity – absolute	lbm/ft·s	N·s/m <sup>2</sup>	1.4881	0.6720
Viscosity – kinematic	centistoke	m²/s	1.000E-06	1.000E+06
Viscosity – kinematic	ft²/sec	m²/s	9.294E-02	10.7600
Volume	ft <sup>3</sup>	m <sup>3</sup>	2.831E-02	35.3200
Volume	in <sup>3</sup>	m <sup>3</sup>	1.639E-05	6.102E+04
Volume	Liters	m <sup>3</sup>	1.000E-03	1000
Volume	U.S. gallons	m <sup>3</sup>	3.785E-03	264.20
Volume flow rate	ft³/min	m³/s	4.719E-04	2119
Volume flow rate	U.S. gallons/min	m³/s	6.309E-05	1.585E+04

# A. DISTANCE (Length) Conversions

Multiply	Ву	To obtain
	LENGTH	
Centimeter	0.03280840	foot
Centimeter	0.3937008	inch

Multiply	Ву	To obtain
Fathom	1.8288*	meter(m)
Foot	0.3048*	meter(m)
Foot	30.48*	centimeter(cm)
Foot	304.8*	millimeter(mm)
Inch	0.0254*	meter(m)
Inch	2.54*	centimeter(cm)
Inch	25.4 <sup>*</sup>	millimeter(mm)
Kilometer	0.6213712	mile(USstatute)
Meter	39.37008	Inch
Meter	0.54680066	Fathom
Meter	3.280840	Foot
Meter	0.1988388	Rod
Meter	1.093613	Yard
Meter	0.0006213712	mile(USstatute)
Microinch	0.0254*	micrometer(micron)(µm)
micrometer(micron)	39.37008	Microinch
mile(USstatute)	1,609.344*	meter(m)
mile(USstatute)	1.609344*	kilometer(km)
millimeter	0.003280840	Foot
millimeter	0.0397008	Inch
Rod	5.0292*	meter(m)
Yard	0.9144*	meter(m)

To Convert	То	Multiply By
Cables	Fathoms	120
Cables	Meters	219.456
Cables	Yards	240

To Convert	То	Multiply By
Centimeters	Meters	0.01
Centimeters	Yards	0.01093613
Centimeters	Feet	0.0328084
Centimeters	Inches	0.3937008
Chains, (Surveyor's)	Rods	4
Chains, (Surveyor's)	Meters	20.1168
Chains, (Surveyor's)	Feet	66
Fathoms	Meters	1.8288
Fathoms	Feet	6
Feet	Statute Miles	0.00018939
Feet	Kilometers	0.0003048
Feet	Meters	0.3048
Feet	Yards	0.3333333
Feet	Inches	12
Feet	Centimeters	30.48
Furlongs	Statute Miles	0.125
Furlongs	Meters	201.168
Furlongs	Yards	220
Furlongs	Feet	660
Furlongs	Inches	7920
Hands (Height Of Horse)	Inches	4
Hands (Height Of Horse)	Centimeters	10.16
Inches	Meters	0.0254
Inches	Yards	0.02777778
Inches	Feet	0.08333333
Inches	Centimeters	2.54
Inches	Millimeters	25.4

To Convert	То	Multiply By
Kilometers	Statute Miles	0.621371192
Kilometers	Meters	1000
Leagues, Nautical	Nautical Miles	3
Leagues, Nautical	Kilometers	5.556
Leagues, Statute	Statute Miles	3
Leagues, Statute	Kilometers	4.828032
Links, (Surveyor's)	Chains	0.01
Links, (Surveyor's)	Inches	7.92
Links, (Surveyor's)	Centimeters	20.1168
Meters	Statute Miles	0.000621371
Meters	Kilometers	0.001
Meters	Yards	1.093613298
Meters	Feet	3.280839895
Meters	Inches	39.370079
Meters	Centimeters	100
Meters	Millimeters	1000
Microns	Meters	0.000001
Microns	Inches	0.0000394
Miles, Nautical	Statute Miles	1.1507794
Miles, Nautical	Kilometers	1.852
Miles, Statute	Kilometers	1.609344
Miles, Statute	Furlongs	8
Miles, Statute	Rods	320
Miles, Statute	Meters	1609.344
Miles, Statute	Yards	1760
Miles, Statute	Feet	5280
Miles, Statute	Inches	63360

To Convert	То	Multiply By
Miles, Statute	Centimeters	160934.4
Millimeters	Inches	0.039370079
Mils	Inches	0.001
Mils	Millimeters	0.0254
Paces (US)	Inches	30
Paces (US)	Centimeters	76.2
Points (Typographical)	Inches	0.013837
Points (Typographical)	Millimeters	0.3514598
Rods	Meters	5.0292
Rods	Yards	5.5
Rods	Feet	16.5
Spans	Inches	9
Spans	Centimeters	22.86
Yards	Miles	0.00056818
Yards	Meters	0.9144
Yards	Feet	3
Yards	Inches	36
Yards	Centimeters	91.44

Conversion		
Length		
1 ft = 12 in	1 yd = 3 ft	
1 cm = 0.3937 in	1 in = 2.5400 cm	
1 m = 3.281 ft	1 ft = 0.3048 m	
1 m = 1.0936 yd	1 yd = 0.9144 m	
1 km = 0.6214 mile	1 mile = 1.6093 km	
1 furlong = 40 rods	1 fathom = 6 ft	

Conversion			
1 statute mile = 8 furlongs	1 rod = 5.5 yd		
1 statute mile = 5280 ft	1 in = 100 mils		
1 nautical mile = 6076 ft	1 light year = $9.461 \times 10^{15}  \text{m}$		
1 league = 3 miles	1 mil = 2.540 x 10 <sup>-5</sup> m		
Area			
$1 \text{ ft}^2 = 144 \text{ in}^2$	1 acre = 160 rod <sup>2</sup>		
$1 \text{ yd}^2 = 9 \text{ ft}^2$	1 acre = $43,560 \text{ ft}^2$		
$1 \text{ rod}^2 = 30.25 \text{ yd}^2$	$1 \text{ mile}^2 = 640 \text{ acres}$		
$1 \text{ cm}^2 = 0.1550 \text{ in}^2$	$1 \text{ in}^2 = 6.4516 \text{ cm}^2$		
$1 \text{ m}^2 = 10.764 \text{ ft}^2$	$1 \text{ ft}^2 = 0.0929 \text{ m}^2$		
$1 \text{ km}^2 = 0.3861 \text{ mile}^2$	$1 \text{ mile}^2 = 2.590 \text{ km}^2$		
Volume			
$1 \text{ cm}^3 = 0.06102 \text{ in}^3$	$1 \text{ in}^3 = 16.387 \text{ cm}^3$		
$1 \text{ m}^3 = 35.31 \text{ ft}^3$	1 ft $^3$ = 0.02832 m $^3$		
1 Litre = 61.024 in <sup>3</sup>	1 in <sup>3</sup> = 0.0164 litre		
1 Litre = $0.0353 \text{ ft}^3$	1 ft $^3$ = 28.32 litres		
1 Litre = 0.2642 gal. (U.S.)	$1 \text{ yd}^3 = 0.7646 \text{ m}^3$		
1 Litre = 0.0284 bu (U.S.)	1 gallon (US) = 3.785 litres		
1 Litre = 1000.000 cm <sup>3</sup>	1 gallon (US) = $3.785 \times 10^{-3} \text{ m}^3$		
1 Litre = 1.0567 qt. (liquid) or 0.9081 qt. (dry)	1 bushel (US) = 35.24 litres		
1 oz (US fluid) = $2.957 \times 10^{-5} \text{ m}^3$	1 stere = 1 m <sup>3</sup>		
Liquid Volume			
1 gill = 4 fluid ounces	1 barrel = 31.5 gallons		
1 pint = 4 gills	1 hogshead = 2 bbl (63 gal)		
1 quart = 2 pints	1 tun = 252 gallons		
1 gallon = 4 quarts	1 barrel (petrolum) = 42 gallons		

Conversion	
Dry Volume	
1 quart = 2 pints	1 quart = 67.2 in <sup>3</sup>
1 peck = 8 quarts	1 peck = $537.6 \text{ in}^3$
1 bushel = 4 pecks	1 bushel = $2150.5 \text{ in}^3$

## **B. Area** Conversions

Multiply	Ву	To obtain	
AREA			
acre	4,046.856	meter <sup>2</sup> (m <sup>2</sup> )	
acre	0.4046856	hectare	
centimeter <sup>2</sup>	0.1550003	inch <sup>2</sup>	
centimeter <sup>2</sup>	0.001076391	foot <sup>2</sup>	
foot <sup>2</sup>	0.09290304*	meter <sup>2</sup> (m <sup>2</sup> )	
foot <sup>2</sup>	929.0304 <sup>2</sup>	centimeter <sup>2</sup> (cm <sup>2</sup> )	
foot <sup>2</sup>	92,903.04	millimeter <sup>2</sup> (mm <sup>2</sup> )	
hectare	2.471054	acre	
inch <sup>2</sup>	645.16 <sup>*</sup>	millimeter <sup>2</sup> (mm <sup>2</sup> )	
inch <sup>2</sup>	6.4516	centimeter <sup>2</sup> (cm <sup>2</sup> )	
inch <sup>2</sup>	0.00064516	meter <sup>2</sup> (m <sup>2</sup> )	
meter <sup>2</sup>	1,550.003	inch <sup>2</sup>	
meter <sup>2</sup>	10.763910	foot <sup>2</sup>	
meter <sup>2</sup>	1.195990	yard <sup>2</sup>	
meter <sup>2</sup>	0.0002471054	acre	
millimeter <sup>2</sup>	0.00001076391	foot <sup>2</sup>	
millimeter <sup>2</sup>	0.001550003	inch <sup>2</sup>	
yard <sup>2</sup>	0.8361274	meter <sup>2</sup> (m <sup>2</sup> )	

### C. Volume

Conversions

Metric Conversion Factors: Volume (including Capacity)

Multiply	Ву	To obtain	
VOLUME (including CAPACITY)			
centimeter <sup>3</sup>	0.06102376	inch <sup>3</sup>	
foot <sup>3</sup>	0.028311685	meter <sup>3</sup> (m <sup>3</sup> )	
foot <sup>3</sup>	28.31685	liter	
gallon (UK liquid)	0.004546092	meter <sup>3</sup> (m <sup>3</sup> )	
gallon (UK liquid)	4.546092	litre	
gallon (US liquid)	0.003785412	meter <sup>3</sup> (m <sup>3</sup> )	
gallon (US liquid)	3.785412	liter	
inch <sup>3</sup>	16,387.06	millimeter <sup>3</sup> (mm <sup>3</sup> )	
inch <sup>3</sup>	16.38706	centimeter <sup>3</sup> (cm <sup>3</sup> )	
inch <sup>3</sup>	0.00001638706	meter <sup>3</sup> (m <sup>3</sup> )	
Liter	0.001*	meter <sup>3</sup> (m <sup>3</sup> )	
Liter	0.2199692	gallon (UK liquid)	
Liter	0.2641720	gallon (US liquid)	
Liter	0.03531466	foot <sup>3</sup>	
meter <sup>3</sup>	219.9692	gallon (UK liquid)	
meter <sup>3</sup>	264.1720	gallon (US liquid)	
meter <sup>3</sup>	35.31466	foot <sup>3</sup>	
meter <sup>3</sup>	1.307951	yard <sup>3</sup>	
meter <sup>3</sup>	1000.*	liter	
meter <sup>3</sup>	61,023.76	inch <sup>3</sup>	
millimeter <sup>3</sup>	0.00006102376	inch <sup>3</sup>	
Yard <sup>3</sup>	0.7645549	meter <sup>3</sup> (m <sup>3</sup> )	

### D. Mass and Weight

Conversions

To Convert	То	Multiply By
Carat	Milligrams	200
Drams, Avoirdupois	Avoirdupois Ounces	0.06255
Drams, Avoirdupois	Grams	1.7718452
Drams, Avoirdupois	Grains	27.344
Drams, Troy	Troy Ounces	0.125
Drams, Troy	Scruples	3
Drams, Troy	Grams	3.8879346
Drams, Troy	Grains	60
Grains	Kilograms	6.47989E-05
Grains	Avoirdupois Pounds	0.00014286
Grains	Troy Pounds	0.00017361
Grains	Troy Ounces	0.00208333
Grains	Avoirdupois Ounces	0.00228571
Grains	Troy Drams	0.0166
Grains	Avoirdupois Drams	0.03657143
Grains	Pennyweights	0.042
Grains	Scruples	0.05
Grains	Grams	0.06479891
Grains	Milligrams	64.79891
Grams	Kilograms	0.001
Grams	Avoirdupois Pounds	0.002204623
Grams	Troy Pounds	0.00267923
Grams	Troy Ounces	0.032150747
Grams	Avoirdupois Ounces	0.035273961
Grams	Avoirdupois Drams	0.56438339
Grams	Grains	15.432361

To Convert	То	Multiply By
Grams	Milligrams	1000
Hundredweights, Long	Long Tons	0.05
Hundredweights, Long	Metric Tons	0.050802345
Hundredweights, Long	Short Tons	0.056
Hundredweights, Long	Kilograms	50.802345
Hundredweights, Long	Avoirdupois Pounds	112
Hundredweights, Short	Long Tons	0.04464286
Hundredweights, Short	Metric Tons	0.045359237
Hundredweights, Short	Short Tons	0.05
Hundredweights, Short	Kilograms	45.359237
Hundredweights, Short	Avoirdupois Pounds	100
Kilograms	Long Tons	0.0009842
Kilograms	Metric Tons	0.001
Kilograms	Short Tons	0.00110231
Kilograms	Short Hundredweights	0.02204623
Kilograms	Avoirdupois Pounds	2.204622622
Kilograms	Troy Pounds	2.679229
Kilograms	Troy Ounces	32.15075
Kilograms	Avoirdupois Ounces	35.273962
Kilograms	Avoirdupois Drams	564.3834
Kilograms	Grams	1000
Kilograms	Grains	15432.36
Milligrams	Grains	0.015432358
Ounces, Avoirdupois	Kilograms	0.028349523
Ounces, Avoirdupois	Avoirdupois Pounds	0.0625
Ounces, Avoirdupois	Troy Pounds	0.07595486
Ounces, Avoirdupois	Troy Ounces	0.9114583

To Convert	То	Multiply By
Ounces, Avoirdupois	Avoirdupois Drams	16
Ounces, Avoirdupois	Grams	28.34952313
Ounces, Avoirdupois	Grains	437.5
Ounces, Troy	Avoirdupois Pounds	0.06857143
Ounces, Troy	Troy Pounds	0.0833333
Ounces, Troy	Avoirdupois Ounces	1.097143
Ounces, Troy	Troy Drams	8
Ounces, Troy	Avoirdupois Drams	17.55429
Ounces, Troy	Pennyweights	20
Ounces, Troy	Grams	31.1034768
Ounces, Troy	Grains	480
Pennyweights	Troy Ounces	0.05
Pennyweights	Grams	1.55517384
Pennyweights	Grains	24
Pounds, Avoirdupois	Long Tons	0.000446429
Pounds, Avoirdupois	Metric Tons	0.000453592
Pounds, Avoirdupois	Short Tons	0.0005
Pounds, Avoirdupois	Quintals	0.00453592
Pounds, Avoirdupois	Kilograms	0.45359237
Pounds, Avoirdupois	Troy Pounds	1.215278
Pounds, Avoirdupois	Troy Ounces	14.58333
Pounds, Avoirdupois	Avoirdupois Ounces	16
Pounds, Avoirdupois	Avoirdupois Drams	256
Pounds, Avoirdupois	Grams	453.59237
Pounds, Avoirdupois	Grains	7000
Pounds, Troy	Kilograms	0.373241722
Pounds, Troy	Avoirdupois Pounds	0.8228571

To Convert	То	Multiply By
Pounds, Troy	Troy Ounces	12
Pounds, Troy	Avoirdupois Ounces	13.16571
Pounds, Troy	Avoirdupois Drams	210.6514
Pounds, Troy	Pennyweights	240
Pounds, Troy	Grams	373.2417216
Pounds, Troy	Grains	5760
Quintals	Metric Tons	0.1
Quintals	Kilograms	100
Quintals	Avoirdupois Pounds	220.46226
Scruples	Troy Drams	0.333
Scruples	Grams	1.2959782
Scruples	Grains	20
Tons, Long (Deadweight)	Metric Tons	1.016046909
Tons, Long (Deadweight)	Short Tons	1.12
Tons, Long (Deadweight)	Long Hundredweights	20
Tons, Long (Deadweight)	Short Hundredweights	22.4
Tons, Long (Deadweight)	Kilograms	1016.04691
Tons, Long (Deadweight)	Avoirdupois Pounds	2240
Tons, Long (Deadweight)	Avoirdupois Ounces	35840
Tons, Metric	Long Tons	0.9842065
Tons, Metric	Short Tons	1.1023113
Tons, Metric	Quintals	10
Tons, Metric	Long Hundredweights	19.68413072
Tons, Metric	Short Hundredweights	22.04623
Tons, Metric	Kilograms	1000
Tons, Metric	Avoirdupois Pounds	2204.623
Tons, Metric	Troy Ounces	32150.75

To Convert	То	Multiply By
Tons, Short	Long Tons	0.8928571
Tons, Short	Metric Tons	0.90718474
Tons, Short	Long Hundredweights	17.85714
Tons, Short	Short Hundredweights	20
Tons, Short	Kilograms	907.18474
Tons, Short	Avoirdupois Pounds	2000

# **E. Density** Conversions

To Convert	То	Multiply By
Grains/imp. Gallon	Parts/million	14.286
Grains/US gallon	Parts/million	17.118
Grains/US gallon	Pounds/million gal	142.86
Grams/cu. Cm	Pounds/mil-foot	3.405E-07
Grams/cu. Cm	Pounds/cu. in	0.03613
Grams/cu. Cm	Pounds/cu. ft	62.43
Grams/liter	Pounds/cu. ft	0.062427
Grams/liter	Pounds/1000 gal	8.345
Grams/liter	Grains/gal	58.417
Grams/liter	Parts/million	1000
Kilograms/cu meter	Pounds/mil-foot	3.405E-10
Kilograms/cu meter	Pounds/cu in	0.00003613
Kilograms/cu meter	Grams/cu cm	0.001
Kilograms/cu meter	Pound/cu ft	0.06243
Milligrams/liter	Parts/million	1
Pounds/cu ft	Pounds/mil-foot	5.456E-09
Pounds/cu ft	Pounds/cu in	0.0005787

To Convert	То	Multiply By
Pounds/cu ft	Grams/cu cm	0.01602
Pounds/cu ft	Kgs/cu meter	16.02
Pounds/cu in	Pounds/mil-foot	0.000009425
Pounds/cu in	Gms/cu cm	27.68
Pounds/cu in	Pounds/cu ft	1728
Pounds/cu in	Kgs/cu meter	27680

### F. Relative Density (Specific Gravity) Of Various Substances

Substance	Relative Density
Water (fresh)	1.00
Mica	2.9
Water (sea average)	1.03
Nickel	8.6
Aluminum	2.56
Oil (linseed)	0.94
Antimony	6.70
Oil (olive)	0.92
Bismuth	9.80
Oil (petroleum)	0.76-0.86
Brass	8.40
Oil (turpentine)	0.87
Brick	2.1
Paraffin	0.86
Calcium	1.58
Platinum	21.5
Carbon (diamond)	3.4

Substance	Relative Density
Sand (dry)	1.42
Carbon (graphite)	2.3
Silicon	2.6
Carbon (charcoal)	1.8
Silver	10.57
Chromium	6.5
Slate	2.1-2.8
Clay	1.9
Sodium	0.97
Coal	1.36-1.4
Steel (mild)	7.87
Cobalt	8.6
Sulphur	2.07
Copper	8.77
Tin	7.3
Cork	0.24
Tungsten	19.1
Glass (crown)	2.5
Wood (ash)	0.75
Glass (flint)	3.5
Wood (beech)	0.7-0.8
Gold	19.3
Wood (ebony)	1.1-1.2
Iron (cast)	7.21
Wood (elm)	0.66
Iron (wrought)	7.78

Substance	Relative Density
Wood (lignum-vitae)	1.3
Lead	11.4
Magnesium	1.74
Manganese	8.0
Mercury	13.6
Lead	11.4
Magnesium	1.74
Manganese	8.0
Wood (oak)	0.7-1.0
Wood (pine)	0.56
Wood (teak)	0.8
Zinc	7.0
Wood (oak)	0.7-1.0
Wood (pine)	0.56
Wood (teak)	0.8
Zinc	7.0
Mercury	13.6

## G. Greek Alphabet

Name	Lower Case	Upper Case
Alpha	а	Α
Beta	β	В
Gamma	Υ	Γ
Delta	δ	Δ
Epsilon	ε	E
Zeta	ζ	Z

Name	Lower Case	Upper Case
Eta	η	Н
Theta	θ	Θ
Iota	I	I
Карра	К	K
Lambda	λ	Λ
Mu	μ	M
Nu	V	N
Xi	ξ	Ξ
Omicron	0	0
Pi	П	П
Rho	ρ	Р
Sigma	$\sigma$ and $\varsigma$	Σ
Tau	Т	Т
Upsilon	U	Υ
Phi	φ	Ф
Chi	X	Х
Psi	Ψ	Ψ
Omega	ω	Ω

## **Chapter 3**

## **System of Units**

The two most commonly used systems of units are as follows:

- SI
- Imperial

**SI:** The International System of Units (abbreviated "SI") is a scientific method of expressing the magnitudes of physical quantities. This system was formerly called the meter-kilogram-second (MKS) system.

**Imperial:** A unit of measure for capacity officially adopted in the British Imperial System; British units are both dry and wet

#### **Metric System**

	Exponent value	Numerical equivalent	Donrocontation	
Tera	10 <sup>12</sup>	1000000000000	Т	Thz (Tera hertz)
Giga	10 <sup>9</sup>	1000000000	G	Ghz (Giga hertz)
Mega	10 <sup>6</sup>	1000000	М	Mhz (Mega hertz)
Unit quantity	1	1		hz (hertz) F (Farads)
Micro	10 <sup>-6</sup>	0.001	μ	μF (Micro farads)
Nano	10 <sup>-9</sup>	0.000001	n	nF (Nano farads)
Pico	10 <sup>-12</sup>	0.000000000001	р	pF (Pico farads)

#### **Conversion Chart**

<u>Multiply</u>	Into	Into	Into	Into	Into	Into	Into
<u>by</u>	Milli	Centi	Deci	MGL*	Deca	Hecto	Kilo
To convert Kilo	10 <sup>6</sup>	10 <sup>5</sup>	10 <sup>4</sup>	10 <sup>3</sup>	10 <sup>2</sup>	10 <sup>1</sup>	1

Multiply by	Into Milli	Into Centi	Into Deci	Into MGL*	Into Deca	Into Hecto	Into Kilo
To convert Hecto	10 <sup>5</sup>	10 <sup>4</sup>	10 <sup>3</sup>	10 <sup>2</sup>	10 <sup>1</sup>	1	10-1
To convert Deca	10 <sup>4</sup>	10 <sup>3</sup>	10 <sup>2</sup>	10 <sup>1</sup>	1	10 <sup>-1</sup>	10 <sup>-2</sup>
To convert MGL*	10 <sup>3</sup>	10 <sup>2</sup>	10 <sup>1</sup>	1	10-1	10-2	10 <sup>-3</sup>
To convert Deci	10 <sup>2</sup>	10 <sup>1</sup>	1	10-1	10-2	10 <sup>-3</sup>	10-4
To convert Centi	10¹	1	10 <sup>-1</sup>	10 <sup>-2</sup>	10 <sup>-3</sup>	10 <sup>-4</sup>	10 <sup>-5</sup>
To convert Milli	1	10 <sup>-1</sup>	10-2	10 <sup>-3</sup>	10 <sup>-4</sup>	10 <sup>-5</sup>	10 <sup>-6</sup>

MGL = meter, gram, liter

#### **Example:**

<u>To convert Kilogram Into Milligram</u>  $\rightarrow$  (1 Kilo X 10<sup>6</sup>) Milligrams

### **Physical constants**

Name	Symbolic Representation	Numerical Equivalent
Avogadro's number	N	6.023 x 10 <sup>26</sup> /(kg mol)
Bohr magneton	В	9.27 x 10 <sup>-24</sup> Am 25 <sup>2</sup>
Boltzmann's constant	k	1.380 x 10 <sup>-23</sup> J/k
Stefan-Boltzmann constant	d	5.67 x 10 <sup>-8</sup> W/(m <sup>2</sup> K <sup>4</sup> )
Characteristic impedance of free space	Zo	$(\mu_o/E_o)^{1/2} = 120\Pi\Omega$
Electron volt	eV	1.602 x 10 <sup>-19</sup> J
Electron charge	е	1.602 x 10 <sup>-19</sup> C

Name	Symbolic Representation	Numerical Equivalent
Electronic rest mass	m <sub>e</sub>	9.109 x 10 <sup>-31</sup> kg
Electronic charge to mass ratio	e/m <sub>e</sub>	1.759 x 10 <sup>11</sup> C/kg
Faraday constant	F	9.65 x 10 <sup>7</sup> C/(kg mol)
Permeability of free space	$\mu_0$	4Π x 10 <sup>-7</sup> H/m
Permittivity of free space	E <sub>o</sub>	8.85 x 10 <sup>-12</sup> F/m
Planck's constant	h	6.626 x 10 <sup>-34</sup> J s
Proton mass	m <sub>p</sub>	1.672 x 10 <sup>-27</sup> kg
Proton to electron mass ratio	m <sub>p</sub> /m <sub>e</sub>	1835.6
Standard gravitational acceleration	g	9.80665 m/s², 9.80665 N/kg
Universal constant of gravitation	G	6.67 x 10-11 N m <sup>2</sup> /kg <sup>2</sup>
Universal gas constant	R <sub>o</sub>	8.314 kJ/(kg mol K)
Velocity of light in vacuum	С	2.9979 x 10 <sup>8</sup> m/s
Temperature	°C	5/9( <sup>0</sup> F - 32)
Temperature	К	5/9(°F + 459.67), 5/9°R, °C + 273.15
Speed of light in air	С	3.00 x 10 <sup>8</sup> m s <sup>-1</sup>
Electron charge	е	-1.60 x 10 <sup>-19</sup> C
Mass of electron	m <sub>e</sub>	9.11 x 10 <sup>-31</sup> kg
Planck's constant	h	6.63 x 10 <sup>-34</sup> J s
Universal gravitational constant	G	6.67 x 10 <sup>-11</sup> N m <sup>2</sup> kg <sup>-2</sup>
Electron volt	1 eV	1.60 x 10 <sup>-19</sup> J
Mass of proton	m <sub>p</sub>	1.67 x 10 <sup>-27</sup> kg

Name	Symbolic Representation	Numerical Equivalent
Acceleration due to gravity on Earth	g	9.80 m s <sup>-2</sup>
Acceleration due to gravity on the Moon	9м	1.62 m s <sup>-2</sup>
Radius of the Earth	R <sub>E</sub>	6.37 x 10 <sup>6</sup> m
Mass of the Earth	M <sub>E</sub>	5.98 x 10 <sup>24</sup> kg
Radius of the Sun	R <sub>S</sub>	6.96 x 10 <sup>8</sup> m
Mass of the Sun	$M_S$	1.99 x 10 <sup>30</sup> kg
Radius of the Moon	R <sub>M</sub>	1.74 x 10 <sup>6</sup> m
Mass of the Moon	$M_{M}$	7.35 x 10 <sup>22</sup> kg
Earth-Moon distance	-	3.84 x 10 <sup>8</sup> m
Earth-Sun distance	-	1.50 x 10 <sup>11</sup> m
Speed of light in air	С	3.00 x 10 <sup>8</sup> m s <sup>-1</sup>
Electron charge	е	-1.60 x 10 <sup>-19</sup> C
Mass of electron	m <sub>e</sub>	9.11 x 10 <sup>-31</sup> kg
Planck's constant	h	6.63 x 10 <sup>-34</sup> J s
Universal gravitational constant	G	6.67 x 10 <sup>-11</sup> N m <sup>2</sup> kg <sup>-2</sup>
Electron volt	1 eV	1.60 x 10 <sup>-19</sup> J
Mass of proton	m <sub>p</sub>	1.67 x 10 <sup>-27</sup> kg
Acceleration due to gravity on Earth	g	9.80 m s <sup>-2</sup>
Acceleration due to gravity on the Moon	<b>9</b> м	1.62 m s <sup>-2</sup>
Ton	1 ton	$1.00 \times 10^3 \text{ kg}$

## **Chapter 4**

#### **General Mathematical Formulae**

#### 4.1 Algebra

#### A. Expansion Formulae

Square of summation  

$$\bullet (x + y)^2 = x^2 + 2xy + y^2$$

Square of difference 
$$(x-y)^2 = x^2 - 2xy + y^2$$

Difference of squares  

$$\bullet x^2 - y^2 = (x + y)(x - y)$$

Cube of summation

$$\bullet$$
 (x + y)<sup>3</sup> = x<sup>3</sup> + 3x<sup>2</sup>y + 3xy<sup>2</sup> + y<sup>3</sup>

Summation of two cubes 
$$\bullet x^3 + y^3 = (x + y) (x^2 - xy + y^2)$$

Cube of difference 
$$\bullet (x-y)^3 = x^3 - 3x^2y + 3xy^2 - y^3$$

Difference of two cubes

• 
$$x^3 - y^3 = (x - y)(x^2 + xy + y^2)$$

B. Quadratic Equation

• If 
$$ax^2 + bx + c = 0$$
,  
Then  $x = \frac{-b \pm \sqrt{b^2 - 4ac}}{2a}$   
basic algebraic properties of re-

The basic algebraic properties of real numbers a, b and c are:

Property Description				
Closure	Closure a + b and ab are real numbers			
Commutative	a + b = b + a, $ab = ba$			
Associative	(a+b) + c = a + (b+c), (ab)c = a(bc)			
Distributive	(a+b)c = ac+bc			

Identity	a+0 = 0+a = a			
Inverse	a + (-a) = 0, a(1/a) = 1			
Cancellation	If a+x=a+y, then x=y			
Zero-factor	a0 = 0a = 0			
Negation	-(-a) = a, (-a)b = a(-b) = -(ab), (-a)(-b) = ab			

#### **Algebraic Combinations**

Factors with a common denominator can be expanded:

$$\frac{a+b}{c} = \frac{a}{c} + \frac{b}{c}$$

Fractions can be added by finding a common denominator:

$$\frac{a}{c} + \frac{b}{d} = \frac{ad + bc}{cd}$$

Products of fractions can be carried out directly:

$$\frac{a}{c} \times \frac{b}{d} = \frac{ab}{cd}$$

Quotients of fractions can be evaluated by inverting and multiplying:

$$\frac{a/b}{c/d} = \frac{a}{b} \times \frac{d}{c} = \frac{ad}{bc}$$

#### **Radical Combinations**

$$\sqrt[n]{ab} = \sqrt[n]{a}\sqrt[n]{b}$$

$$\sqrt[n]{a} = a^{1/n}$$

$$\sqrt[n]{\frac{a}{b}} = \frac{\sqrt[n]{a}}{\sqrt[n]{b}}$$

$$\sqrt[n]{a^m} = a^{\frac{m}{n}}$$

$$\sqrt[n]{\sqrt[m]{a}} = \sqrt[mn]{a}$$

### 4.2 Geometry

Item	Circumference / Perimeter	Area	Surface Area	Volume	Figure
Square	4s	s <sup>2</sup>	NA	NA	
Rectangle	2 (L + B)	(Length)(Breadth) = L·B	NA	NA	

Item	Circumference / Perimeter	Area	Surface Area	Volume	Figure
Triangle	$s_1 + s_2 + s_3$ where $s_1$ , $s_2$ , $s_3$ are the 3 sides of the triangle	$\frac{1}{2} \times B \times H$	NA	NA	
Right triangle	$s_1 + s_2 + s_3$	$\frac{1}{2} \times B \times H$	NA	NA	

Item	Circumference / Perimeter	Area	Surface Area	Volume	Figure
Generic triangle	$s_1 + s_2 + s_3$	$\sqrt{s(s-a)(s-b)(s-c)}$ where $s = \frac{a+b+c}{2}$	NA	NA	
Equilateral triangle	3s where s is the length of each side	$A = \frac{1}{2}bh$	NA	NA	

Item	Circumference / Perimeter	Area	Surface Area	Volume	Figure
Trapezoid	$a+b+h\left(\frac{1}{\sin\theta} + \frac{1}{\sin\phi}\right)$ where $\Theta$ and $\Phi$ are the 2 base angles	$A = \left(\frac{a+b}{2}\right)h$	NA	NA	
Circle	$C = 2\pi r$ $C = \pi d$	$A = \pi r^2$	NA	NA	

Item	Circumference / Perimeter	Area	Surface Area	Volume	Figure
Circle Sector	2r + (arc length)	$A = \frac{arc \times r}{2}$ $A = \frac{\theta^{\circ}}{360} \times \pi r^{2}$ $A = \frac{\theta^{\circ} r^{2}}{2}$	NA	NA	
Ellipse	(1/4)·D·d·∏ where D and d are the two axis	$A = \frac{\pi}{4} Dd$ D is the larger radius and d is the smaller radius	NA	NA	

Item	Circumference / Perimeter	Area	Surface Area	Volume	Figure
Trapezoid	Sum of all sides	$A = \frac{1}{2}(b_1 + b_2)h$	NA	NA	
Hexagon	6s	A = 2.6s <sup>2</sup> Where s is the length of 1 side	NA	NA	

Item	Circumference / Perimeter	Area	Surface Area	Volume	Figure
Octagon	88	$A = 4.83 s^2$ Where s is the length of 1 side	NA	NA	
Cube	NA	NA	6s <sup>2</sup>	s <sup>3</sup>	

Item	Circumference / Perimeter	Area	Surface Area	Volume	Figure
Rectangular solid	NA	NA	21 h + 2wh + 2	$I \times w \times h$	
Right cylinder	NA	NA	$S = 2\pi rh + 2\pi r^2$	$V = \pi r^2 h$	

Item	Circumference / Perimeter	Area	Surface Area	Volume	Figure
Sphere	NA	NA	$S = 4\pi r^2$	$\frac{4}{3}\pi r^3$	
Pyramid	NA	NA	½.perimeter- slant height + B	$rac{1}{3}$ base area $\cdot$ perpendicular height	apex

Item	Circumference / Perimeter	Area	Surface Area	Volume	Figure
Rectangular prism	NA	NA	2lh+2lw+2wh	V = lwh	
Cone	NA	NA	pi∙r(r+sh)	$\frac{1}{3}\pi r^2 h$	

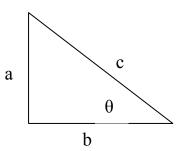
# 4.3 Trigonometry

# A. Pythagoras' Law

$$c^2 = a^2 + b^2$$

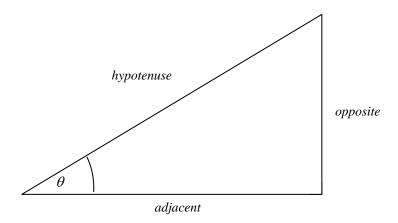
## B. Basic Ratios

- Sin  $\theta = a/c$
- Cos  $\theta = b/c$
- Tan  $\theta = a/b$
- Cosec  $\theta = c/a$
- Sec  $\theta = c/b$
- Cot  $\theta = b/a$



## Degrees versus Radians

- A circle in degree contains 360 degrees
- A circle in radians contains  $2\pi$  radians



Sine, Cosine and Tangent

$$\sin \theta = \frac{opposite}{hypotenus}$$
  $\cos \theta = \frac{adjacent}{hypotenus}$   $\tan \theta = \frac{opposite}{adjacent}$ 

Sine, Cosine and the Pythagorean Triangle

$$\left[\sin\theta\right]^2 + \left[\cos\theta\right]^2 = \sin^2\theta + \cos^2\theta = 1$$

Tangent, Secant and Co-Secant

$$\tan \theta = \frac{\sin \theta}{\cos \theta}$$
$$\sec \theta = \frac{1}{\cos \theta}$$
$$\csc \theta = \frac{1}{\sin \theta}$$

## C. Trigonometric Function Values

Euler's Representation

$$e^{j\theta} = \cos(\theta) + j\sin(\theta)$$

$$e^{-j\theta} = \cos(\theta) - j\sin(\theta)$$

$$e^{jn\theta} = \cos(n\theta) + j\sin(n\theta)$$

$$\cos\theta = \frac{e^{j\theta} + e^{-j\theta}}{2}$$

$$\sin\theta = \frac{e^{j\theta} - e^{-j\theta}}{2j}$$

# 4.4 Logarithm

Definition

The **logarithm** of a number to a particular base is the **power (or index)** to which that **base** must be raised to obtain the number.

The number 8 written in **index form** as  $8 = 2^3$ 

The equation can be rewritten in logarithm form as  $log_2 8 = 3$ 

Logarithm laws

The logarithm laws are obtained from the index laws and are:

$$\bullet \log_a x + \log_a y = \log_a xy$$

$$\bullet \log_a x - \log_a y = \log_a (x/y)$$

$$\bullet \log_a xy = y \log_a x$$

$$\bullet \log_a (1/x) = -\log_a x$$

$$\bullet \log_a 1 = 0$$

• 
$$\log_a a = 1$$

$$\bullet \ a^{(\log_a x)} = x$$

**Note:** It is not possible to have the logarithm of a negative number. All logarithms must have the same base.

## Euler Relationship

The trigonometric functions are related to a complex exponential by the Euler relationship:

$$e^{jx} = \cos x + j\sin x$$

$$e^{-jx} = \cos x - j\sin x$$

From these relationships the trig functions can be expressed in terms of the complex exponential:

$$\cos x = \frac{e^{jx} + e^{-jx}}{2}$$

$$\sin x = \frac{e^{jx} - e^{-jx}}{2}$$

## Hyperbolic Functions

The hyperbolic functions can be defined in terms of exponentials.

Hyperbolic sine = 
$$\sinh x = \frac{e^x - e^{-x}}{2}$$

Hyperbolic cosine = 
$$\cosh x = \frac{e^x + e^{-x}}{2}$$

Hyperbolic tangent = 
$$\tanh x = \frac{\sinh x}{\cosh x} = \frac{e^x - e^{-x}}{e^x + e^x}$$

## 4.5 Exponents

# Summary of the Laws of Exponents

Let c, d, r, and s be any real numbers.

$c^r \cdot c^s = c^{r+s}$	$(c \cdot d)^r = c^r \cdot d^r$
$\frac{c^r}{c^s} = c^{r-s}, \ c \neq 0$	$\left(\frac{c}{d}\right)^r = \frac{c^r}{d^r}, \ d \neq 0$
$(c^r)^s = c^{r \cdot s}$	$c^{-r} = \frac{1}{c^r}$

#### **Basic Combinations**

Since the raising of a number n to a power p may be defined as multiplying n times itself p times, it follows that

$$n^{p_1+p_2}=n^{p_1}n^{p_2}$$

The rule for raising a power to a power can also be deduced

$$(n^a)^b = n^{ab}$$

$$(ab)^n = a^n b^n$$

$$a^{m}/a^{n} = a^{m-n}$$

where a not equal to zero

# 4.6 Complex Numbers

A complex number is a number with a real and an imaginary part, usually expressed in Cartesian form

$$a + jb$$
 where  $j = \sqrt{-1}$  and  $j \cdot j = -1$ 

Complex numbers can also be expressed in polar form

$$Ae^{j\theta}$$
 where  $A = \sqrt{a^2 + b^2}$  and  $\theta = tan^{-1}$  (b/a)

The polar form can also be expressed in terms of trigonometric functions using the Euler relationship

$$e^{j\theta} = \cos \theta + j \sin \theta$$

#### **Euler Relationship**

The trigonometric functions are related to a complex exponential by the Euler relationship

$$e^{jx} = \cos x + j \sin x$$

$$e^{-j\theta} = \cos x - j \sin x$$

From these relationships the trigonometric functions can be expressed in terms of the complex exponential:

$$\cos x = \frac{e^{jx} + e^{-jx}}{2}$$

$$\sin x = \frac{e^{jx} - e^{-jx}}{2}$$

This relationship is useful for expressing complex numbers in polar form, as well as many other applications.

Polar Form, Complex Numbers

The standard form of a complex number is

$$a + jb$$
 where  $j = \sqrt{-1}$ 

But this can be shown to be equivalent to the form

$$Ae^{j\theta}$$
 where  $A = \sqrt{a^2 + b^2}$  and  $\theta = tan^{-1}$  (b/a)

which is called the polar form of a complex number. The equivalence can be shown by using the Euler relationship for complex exponentials.

$$Ae^{j\theta} = \sqrt{a^2 + b^2} \left(\cos\left[\tan^{-1}\frac{b}{a}\right] + j\sin\left[\tan^{-1}\frac{b}{a}\right]\right)$$

$$Ae^{j\theta} = \sqrt{a^2 + b^2} \left( \frac{a}{\sqrt{a^2 + b^2}} + j \frac{b}{\sqrt{a^2 + b^2}} \right) = a + jb$$

# **Chapter 5**

# **Engineering Concepts and Formulae**

# 5.1 Electricity

Ohm's Law

$$I = \frac{V}{R}$$

Or

$$V = IR$$

Where

I = current (amperes)

E = electromotive force (volts)

R = resistance (ohms)

# Temperature correction

$$R_t = Ro (1 + at)$$

Where

Ro = resistance at  $0^{\circ}$ C (.)

 $R_t$  = resistance at toC (.)

 $\alpha$  = temperature coefficient which has an average value for copper of 0.004 28 ( $\Omega/\Omega$  °C)

$$R_2 = R_1 \frac{(1 + \alpha t_2)}{(1 + \alpha t_1)}$$

Where  $R_1$  = resistance at  $t_1$ 

 $R_2$  = resistance at  $t_2$ 

Values of alpha	Ω/Ω °C
Copper	0.00428
Platinum	0.00358
Nickel	0.00672
Tungsten	0.00450

Aluminum	0.0040
Aluminum	0.0040

Current, 
$$I = \frac{nqvtA}{t} = nqvA$$

## Conductor Resistivity

$$R = \frac{\rho L}{a}$$

#### Where

 $\rho$  = specific resistance (or resistivity) (ohm meters,  $\Omega$ m)

L = length (meters)

a = area of cross-section (square meters)

Quantity	Equation
Resistance R of a uniform conductor	$R = \rho \frac{L}{A}$
Resistors in series, $R_s$	$R_s = R_1 + R_2 + R_3$
Resistors in parallel, $R_p$	$\frac{1}{R_p} = \frac{1}{R_1} + \frac{1}{R_2} + \frac{1}{R_3}$
Power dissipated in resistor:	$P = VI = I^2 R = \frac{V^2}{R}$
Potential drop across R	V = I R

# Dynamo Formulae

Average e.m.f. generated in each conductor = 
$$\frac{2\varphi NpZ}{60c}$$

#### Where

Z = total number of armature conductors

c = number of parallel paths through winding between positive and negative brushes Where c = 2 (wave winding), c = 2p (lap winding)

 $\Phi$  = useful flux per pole (webers), entering or leaving the armature

p = number of pairs of poles

N = speed (revolutions per minute)

Generator Terminal volts = EG - IaRa

Motor Terminal volts = EB + IaRa

Where EG = generated e.m.f. EB = generated back e.m.f. Ia = armature current Ra = armature resistance

# **Alternating Current**

RMS value of sine curve = 0.707 of maximum value Mean Value of Sine wave = 0.637 of maximum value Form factor = RMS value / Mean Value = 1.11 Frequency of Alternator =  $\frac{pN}{60}$  cycles per second

Where p is number of pairs of poles N is the rotational speed in r/min

# Slip of Induction Motor

[(Slip speed of the field – Speed of the rotor) / Speed of the Field]  $\times$  100

Inductors and Inductive Reactance

Physical Quantity	Equation
Inductors and Inductance	$V_L = L \frac{di}{dt}$
Inductors in Series:	$L_T = L_1 + L_2 + L_3 + \dots$
Inductor in Parallel:	$\frac{1}{L_{T}} = \frac{1}{L_{1}} + \frac{1}{L_{2}} + \frac{1}{L_{3}} + \dots$
Current build up (switch initially closed after having been opened)	At $v_L(t) = E e^{\frac{t}{\tau}}$ $v_R(t) = E(1 - e^{-\frac{t}{\tau}})$ $i(t) = \frac{E}{R}(1 - e^{-\frac{t}{\tau}})$ $\tau = \frac{L}{R}$
Current decay (switch moved to a new position)	$i(t) = I_o e^{\frac{t}{\tau'}}$ $v_R(t) = R i(t)$ $v_L(t) = -R_T i(t)$

Physical Quantity	Equation
	$\tau' = \frac{L}{R_T}$
Alternating Current	$f = 1/T$ $\varpi = 2 \pi f$
Complex Numbers:	$C = a + j b$ $C = M \cos \theta + j M \sin \theta$ $M = \sqrt{a^2 + b^2}$ $\theta = \tan^{-1} \left(\frac{b}{a}\right)$
Polar form:	$C = M \angle \theta$
Inductive Reactance	$ X_L  = \omega L$
Capacitive Reactance	$ X_C  = 1 / (\omega C)$
Resistance	R
Impedance	Resistance: $Z_R = R \angle 0^\circ$ Inductance: $Z_L = X_L \angle 90^\circ = \omega \ L \angle 90^\circ$ Capacitance: $Z_C = X_C \angle -90^\circ = 1 \ / (\omega C)$ $\angle -90^\circ$

Quantity	Equation
Ohm's Law for AC	V = I Z
Time Domain	$v(t) = V_m \sin(\omega t \pm \phi)$ $i(t) = I_m \sin(\omega t \pm \phi)$
Phasor Notation	$V = V_{rms} \angle \phi$ $V = V_m \angle \phi$
Components in Series	$Z_T = Z_1 + Z_2 + Z_3 + .$
Voltage Divider Rule	$V_{x} = V_{T} \frac{Z_{x}}{Z_{T}}$
Components in Parallel	$\frac{1}{Z_{\rm T}} = \frac{1}{Z_{\rm 1}} + \frac{1}{Z_{\rm 2}} + \frac{1}{Z_{\rm 3}} + \dots$

Quantity	Equation
Current Divider Rule	$I_{x} = I_{T} \frac{Z_{T}}{Z_{x}}$
Two impedance values in parallel	$Z_{\mathrm{T}} = \frac{Z_1 Z_2}{Z_1 + Z_2}$

# Capacitance

Capacitors	$C = \frac{Q}{V}$ [F] (Farads)
Capacitor in Series	$\frac{1}{C_{\rm T}} = \frac{1}{C_{\rm 1}} + \frac{1}{C_{\rm 2}} + \frac{1}{C_{\rm 3}} + \dots$
Capacitors in Parallel	$C_T = C_1 + C_2 + C_3 + \dots$
Charging a Capacitor	$i(t) = \frac{E}{R} e^{-\frac{t}{RC}}$ $v_{R}(t) = E e^{-\frac{t}{RC}}$ $v_{C}(t) = E(1 - e^{-\frac{t}{RC}})$ $\tau = RC$
Discharging a Capacitor	$i(t) = -\frac{V_o}{R} e^{-\frac{t}{\tau'}}$ $v_R(t) = -V_o e^{-\frac{t}{\tau'}}$ $v_C(t) = V_o e^{-\frac{t}{\tau'}}$ $\tau' = R_T C$

Quantity	Equation
Capacitance	$C = \frac{Q}{V}$

Quantity	Equation
Capacitance of a Parallel-plate Capacitor	$C = \frac{\varepsilon A}{d}$ $E = \frac{V}{d}$
Isolated Sphere	C = 4ner
Capacitors in parallel	$C = C_1 + C_2 + C_3$
Capacitors in series	$\frac{1}{C} = \frac{1}{C_1} + \frac{1}{C_2} + \frac{1}{C_3}$
Energy stored in a charged capacitor	$W = \frac{Q^2}{2C} = \frac{1}{2}CV^2 = \frac{1}{2}QV$
If the capacitor is isolated	$W = \frac{Q^2}{2C}$
If the capacitor is connected to a battery	$W = \frac{1}{2}CV^2$
For R C circuits  Charging a capacitor	$Q = Q_o (1 - e^{-t/RC});$ $V = V_o$ $(1 - e^{-t/RC})$
Discharging a capacitor	$Q = Q_o e^{-t/RC}$ $V = V_o e^{-t/RC}$

- If the capacitor is isolated, the presence of the dielectric decreases the potential difference between the plates
- If the capacitor is connected to a battery, the presence of the dielectric increases the charge stored in the capacitor.
- The introduction of the dielectric increases the capacitance of the capacitor

# Current in AC Circuit RMS Current

In Cartesian form	$I = \frac{V}{\left[R^2 + \left(\omega L - \frac{1}{\omega C}\right)^2\right]} \cdot \left[R - j\left(\omega L - \frac{1}{\omega C}\right)\right]$ Amperes
In polar form	$I = \frac{V}{\sqrt{[R^2 + \left(\omega L - \frac{1}{\omega C}\right)^2]}} \angle -\phi_s \text{ Amperes}$ where $\phi_s = \tan^{-1} \left[\frac{\omega L - \frac{1}{\omega C}}{R}\right]$
Modulus	$ I  = \frac{V}{\sqrt{R^2 + \left(\omega L - \frac{1}{\omega C}\right)^2}} \text{ Amperes}$

# Complex Impedance

In Cartesian form	$Z = R + j \left( \omega L - \frac{1}{\omega C} \right) $ Ohms
In polar form	$Z = \sqrt{R^2 + \left(\omega L - \frac{1}{\omega C}\right)^2} \angle \phi_s \text{ Ohms}$ Where $\phi_s = \tan^{-1} \left[\frac{\omega L - \frac{1}{\omega C}}{R}\right]$
Modulus	$ Z  = \sqrt{[R^2 + \left(\omega L - \frac{1}{\omega C}\right)^2}]$ Ohms

## Power dissipation

Average power,	$P = VI \cos \phi$ Watts
Power dissipation in a resistor	$P =  I ^2 R$ Watts

## Rectification

Controlled half wave rectifier	Average DC voltage $=\frac{V_m}{2\pi}(1+\cos\alpha)$ Volts
Controlled full wave rectifier	Average DC voltage $=\frac{V_m}{\pi}(1+\cos\alpha)$ Volts

## Power Factor

DC Power	$P_{dc} = VI = I^2 R = \frac{V^2}{R}$
AC Power	$Pac = \text{Re}(V.I) = VI\cos\phi$

## Power in ac circuits

Quantity	Equation	
Resistance	The mean power = $\overline{P}$ = $I_{rms} V_{rms} = I_{rms}^2 R$	
Inductance	The instantaneous power = (Io sin wt) (Vo sin (wt + $\pi$ )	
The mean power	$\overline{P} = 0$	
Capacitance	The instantaneous power = (Io sin (wt + $\pi/2$ )) (V <sub>o</sub> sin wt )	
The mean power	$\overline{P} = 0$	
Formula for a.c. power	The mean power = $\overline{P}$ = $I_{rms}$ $V_{rms}$ cos $\phi$	

#### Three Phase Alternators

Star connected

Line voltage =  $\sqrt{3}$  • Phase Voltage

Line current = phase current

Delta connected

Line voltage = phase voltage

Line current =  $\sqrt{3}$  • Phase Current

Three phase power

$$P = \sqrt{3} \bullet E_L \bullet I_L \bullet \cos \phi$$

Where:

P is the active power in Watts  $E_L$  is the Line Voltage in Volts  $I_L$  is the line current in Amperes  $Cos \ \phi$  is the power factor

## **Electrostatics**

Quantity	Equation
Instantaneous current,	$I = \frac{dq}{dt} = C \frac{dv}{dt}$ Amperes
Permittivity of free space	$\varepsilon_0 = \frac{10^{-9}}{36\pi} = 8.85 \times 10^{-12}$ Farads (meters) <sup>-1</sup>
Energy stored in a capacitor	$=\frac{1}{2}CV^2$ Joules

Quantity	Equation
Coulomb's law	$F = k \frac{Q_1 Q_2}{r^2}$
Electric fields	$E = \frac{F}{q}$
Due to a point charge	$E = \frac{Q}{4\pi\varepsilon_o r^2}$

Quantity	Equation
Due to a conducting sphere carrying charge Q Inside the sphere	E = 0
Outside the sphere	$E = \frac{Q}{4\pi\varepsilon_o r^2}$
Just outside a uniformly charged conducting sphere or plate	$E = \frac{\sigma}{\varepsilon_o}$

- An electric field E is a vector
- The electric field strength is directly proportional to the number of electric field lines per unit cross-sectional area,
- The electric field at the surface of a conductor is perpendicular to the surface.
- The electric field is zero inside a conductor.

Quantity	Equation
Suppose a point charge Q is at A. The work done in bringing a charge q from infinity to some point a distance r from A is	$W = \frac{Qq}{4\pi\varepsilon_o r}$
Electric potential	$V = \frac{W}{q}$
Due to a point charge	$V = \frac{Q}{4\pi\varepsilon_{o}r}$
Due to a conducting sphere, of radius a, carrying charge Q: Inside the sphere	$V = \frac{Q}{4\pi\varepsilon_o a}$
Outside the sphere	$V = \frac{Q}{4\pi\varepsilon_o r}$
If the potential at a point is V, then the potential energy of a charge q at that point is	U = qV

Quantity	Equation
Work done in bringing charge q from A of potential $V_{\text{A}}$ to point B of potential $V_{\text{B}}$	$W = q (V_B - V_A)$
Relation between E and V	$E = -\frac{dV}{dx}$
For uniform electric field	$E = \frac{V}{d}$

# Magnetostatics

Physical Quantity	Equation
Magnetic flux density (also called the B-field) is defined as the force acting per unit current length.	$B = \frac{F}{I\lambda}$
Force on a current-carrying conductor in a magnetic field	$F = I \lambda B \overrightarrow{F} = I \overrightarrow{\lambda} \cdot \overrightarrow{B}$ And Magnitude of $\overrightarrow{F} = F = I \lambda B$ sin $\theta$
Force on a moving charged particle in a magnetic field	$F = q \vec{v} \cdot \vec{B}$
Circulating Charges	$qvB = \frac{mv^2}{r}$

# Calculation of magnetic flux density

Physical Quantity	Equation
Magnetic fields around a long straight wire carrying current I	$B = \frac{\mu_o I}{2\pi a}$ where a = perp. distance from a very long straight wire.
Magnetic fields inside a long solenoid, carrying current	I: B = $\mu_0$ n I, where n = number of turns per unit length.
Hall effect At equilibrium	$Q\frac{V_H}{d} = QvB$ and $V_H = B v d$

Physical Quantity	Equation
The current in a material is given by	I = nQAv
The forces between two current-carrying conductors	$F_{21} = \frac{\mu_o I_1 I_2 \lambda}{2\pi a}$

Physical Quantity	Equation
The torque on a rectangular coil in a magnetic field	T = F b sin θ = N I λ B b sinθ = N I A B sinθ
If the coil is in a radial field and the plane of the coil is always parallel to the field, then	T = N I A B sin θ = N I A B sin 90° = N I A B
Magnetic flux φ	φ = B A cos θ and Flux-linkage = $Nφ$
Current Sensitivity	$S_I = \frac{\theta}{I} = \frac{NAB}{c}$

#### Lenz's law

The direction of the induced e.m.f. is such that it tends to oppose the flux-change causing it, and does oppose it if induced current flows.

$$\varepsilon = -N \frac{d}{dt} \phi$$

## **EMF** Equations

E.m.f. induced in a straight conductor	ε = B L v
E.m.f. induced between the center and the rim of a spinning disc	$\varepsilon = B \pi r^2 f$
E.m.f. induced in a rotating coil	E = N A B w sin wt

Quantity	Equation
Self-induction	$L = -\frac{\varepsilon}{dI/dt}$

Quantity	Equation
	$N \phi = L I$
Energy stored in an inductor:	$U = \frac{1}{2}LI^2$
Transformers:	$\frac{V_S}{V_P} = \frac{N_S}{N_P}$
The L R (d.c.) circuit:	$I = \frac{E}{R}(1 - e^{-Rt/L})$
When a great load (or smaller resistance) is connected to the secondary coil, the flux in the core decreases. The e.m.f., $\epsilon_p$ , in the primary coil falls.	$V_p - \varepsilon_{p = I R}; I = \frac{V_p - \varepsilon_p}{R}$

## Kirchoff's laws

Kirchoff's first law (Junction Theorem)

At a junction, the total current entering the junction is equal to the total current leaving the junction.

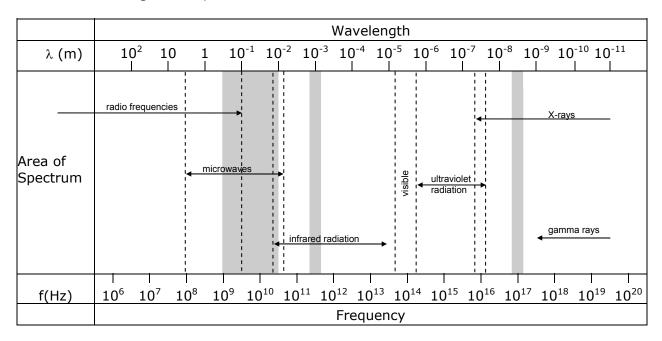
Kirchoff's second law (Loop Theorem)

The net e.m.f. round a circuit is equal to the sum of the p.d.s round the loop.

Physical Quantity	Equation
Power	$P = \frac{W}{t} = VI$
Electric current	$I = \frac{q}{t}$
Work	W = qV
Ohm's Law	V = IR
Resistances in Series	$R_{T} = R_1 + R_2 K$
Resistances in Parallel	$\frac{1}{R_{T}} = \frac{1}{R_{1}} + \frac{1}{R_{2}}K$

Magnetic flux	$\Phi = BA$
Electromagnetic induction	$Emf = -N \frac{(\Phi_2 - \Phi_1)}{t}$ $emf = \mathbf{I} v B$
Magnetic force	F = I   B
Transformer turns ratio	$\frac{Vs}{Vp} = \frac{Ns}{Np}$

# Electromagnetic spectrum



Note: 1. Shaded areas represent regions of overlap.

2. Gamma rays and X-rays occupy a common region.

# 5.2 Applied Mechanics

## 5.2.1 Newton's laws of motion

Newton' first law of motion

The inertia of a body is the reluctance of the body to change its state of rest or motion. Mass is a measure of inertia.

Newton's second law of motion

$$F = \frac{m \ v - m \ u}{\Lambda +} ;$$

$$F = m a$$

Impulse = force 
$$\cdot$$
 time = change of momentum F t = m v - m u

#### Newton's third law of motion

When two objects interact, they exert equal and opposite forces on one another.

"Third-law pair" of forces act on two different bodies.

#### **Universal Law**

$$F = Gm_sm_p/d^2$$

 $m_s$  is the mass of the sun.

 $m_p$  is the mass of the planet.

The Universal law and the second law must be consistent

## Newton's Laws of Motion and Their Applications

Physical Quantity	Equations
Average velocity	$v_{av} = \frac{s}{t} = \frac{v + u}{2}$
Acceleration	$a = \frac{v - u}{t}$
Momentum	p = mv
Force	F = ma
Weight	weight = mg
Work done	$W = F_S$
Kinetic energy	$E_k = \frac{1}{2} m v^2$
Gravitational potential energy	$E_p = mgh$
Equations of motion	$a = \frac{v - u}{t}$ ; $s = ut + \frac{1}{2}at^2$ ; $v^2 = u^2 + 2as$
Centripetal acceleration	$a = \frac{v^2}{r}$
Centripetal force	$F = ma = \frac{mv^2}{r}$

Physical Quantity	Equations
Newton's Law of Universal Gravitation	$F = G \frac{m_1 m_2}{r^2}$
Gravitational field strength	$g = G \frac{M}{r^2}$

Physical Quantity	Equations
Moment of a force	M = rF
Principle of moments	$\sum M = 0$
Stress	$Stress = \frac{F}{A}$
Strain	$Strain = \frac{\Delta I}{I}$
Young's Modulus	$Y = \frac{F/A}{\Delta I/I}$

Scalar: a property described by a magnitude only

**Vector**: a property described by a magnitude and a direction

Velocity: vector property equal to displacement / time

The magnitude of velocity may be referred to as **speed** In SI the basic unit is m/s, in Imperial ft/s Other common units are km/h, mi/h Conversions: 1m/s = 3.28 ft/s

1 m/s = 3.28 ft/s1 km/h = 0.621 mi/h

Speed of sound in dry air is 331 m/s at 0°C and increases by about 0.61 m/s for each °C rise.

Speed of light in vacuum equals 3 x 10<sup>8</sup>m/s

Acceleration: vector property equal to change in velocity time.

In SI the basic unit is m/s<sup>2</sup>

In Imperial ft/s<sup>2</sup>

## **Conversion:**

$$1\frac{m}{s^2} = 3.28 \frac{ft}{s^2}$$

Acceleration due to gravity, g is  $9.81 \text{ m/s}^2$ 

# 5.2.2 Linear Velocity and Acceleration

Quantity	Equations
If u initial velocity and v final velocity, then displacement s,	$s = \left(\frac{v+u}{2}\right)$
If t is the elapsed time	$s = ut + \frac{1}{2}at^2$
If a is the acceleration	$v^2 = u^2 + 2as$

## Angular Velocity and Acceleration

Quantity	Equations	
θ angular displacement (radians) • ω angular velocity (radians/s);	$\theta = \frac{\omega_1 + \omega_2}{2} \times t$	
$\omega_1$ = initial, $\omega_2$ = final	$\theta = \omega_1 t + \frac{1}{2} \alpha t^2$	
a angular acceleration (radians/s²)	$\omega_2^2 = \omega_1^2 + 2\alpha\theta$	
Linear displacement	s = r θ	
Linear velocity	v = rω	
Linear, or tangential acceleration	aT = rα	

## Tangential, Centripetal and Total Acceleration

Quantity	Equations
----------	-----------

Tangential acceleration aT is due to angular acceleration a	aT = ra
Centripetal (Centrifugal) acceleration ac is due to change in direction only	$ac = v^2/r = r \omega^2$
Total acceleration, a, of a rotating point experiencing angular acceleration is the vector sum of aT and ac	a = aT + ac

## 5.2.3 Force

Vector quantity, a push or pull which changes the shape and/or motion of an object In SI the unit of force is the newton, N, defined as a kg m

In Imperial the unit of force is the pound lb

Conversion: 9.81 N = 2.2 lb

## Weight

The gravitational force of attraction between a mass, m, and the mass of the Earth In SI weight can be calculated from Weight = F = mg, where  $g = 9.81 \text{ m/s}^2$  In Imperial, the mass of an object (rarely used), in slugs, can be calculated from the known weight in pounds

$$m = \frac{weight}{g}$$
$$g = 32.2 \frac{ft}{s^2}$$

#### **Torque Equation**

 $T = I \alpha$  where T is the acceleration torque in Nm, I is the moment of inertia in kg m<sup>2</sup> and  $\alpha$  is the angular acceleration in radians/s<sup>2</sup>

#### Momentum

Vector quantity, symbol p, p = mv [Imperial p = (w/g)v, where w is weight] in SI unit is kgm / s

#### Work

Scalar quantity, equal to the (vector) product of a force and the displacement of an object. In simple systems, where W is work, F force and s distance

W = F s

In SI the unit of work is the joule, J, or kilojoule, kJ

1 J = 1 Nm

In Imperial the unit of work is the ft-lb

#### Energy

Energy is the ability to do work, the units are the same as for work; J, kJ, and ft-lb

Kinetic Energy

$$E_R = \frac{1}{2}mk^2\omega^2$$

Where k is radius of gyration,  $\omega$  is angular velocity in rad/s

Kinetic Energy of Rotation

$$Er = \frac{1}{2}I\omega^2$$

Where  $I = mk^2$  is the moment of inertia

# 5.2.4 Centripetal (Centrifugal) Force

$$F_c = \frac{mv^2}{r}$$

Where r is the radius

Where  $\omega$  is angular velocity in rad/s

#### **Potential Energy**

Quantity	Equation
Energy due to position in a force field, such as gravity	Ep = m g h
In Imperial this is usually expressed	Ep = w h Where w is weight, and h is height above some specified datum

## Thermal Energy

In SI the common units of thermal energy are J, and kJ, (and kJ/kg for specific quantities)

In Imperial, the units of thermal energy are British Thermal Units (Btu)

#### Conversions

#### **Electrical Energy**

In SI the units of electrical energy are J, kJ and kilowatt hours kWh. In Imperial, the unit of electrical energy is the kWh

#### Conversions

1 kWh = 
$$3600 \text{ kJ}$$
  
1 kWh =  $3412 \text{ Btu} = 2.66 \times 10^6 \text{ ft-lb}$ 

#### Power

A scalar quantity, equal to the rate of doing work In SI the unit is the Watt W (or kW)

$$1W = 1\frac{J}{s}$$

In Imperial, the units are:

Mechanical Power – (ft - lb) / s, horsepower h.p.

Thermal Power – Btu / s

Electrical Power - W, kW, or h.p.

#### Conversions

$$746W = 1h.p.$$

$$1h.p. = 550 \frac{ft - lb}{s}$$

$$1kW = 0.948 \frac{Btu}{s}$$

#### Pressure

A vector quantity, force per unit area In SI the basic units of pressure are pascals Pa and kPa

$$1Pa = 1\frac{N}{m^2}$$

In Imperial, the basic unit is the pound per square inch, psi

#### Atmospheric Pressure

At sea level atmospheric pressure equals 101.3 kPa or 14.7 psi

#### **Pressure Conversions**

1 psi = 6.895 kPa

Pressure may be expressed in standard units, or in units of static fluid head, in both SI and Imperial systems

Common equivalencies are:

- 1 kPa = 0.294 in. mercury = 7.5 mm mercury
- 1 kPa = 4.02 in. water = 102 mm water
- 1 psi = 2.03 in. mercury = 51.7 mm mercury
- 1 psi = 27.7 in. water = 703 mm water
- 1 m  $H_2O = 9.81 \text{ kPa}$

Other pressure unit conversions:

• 1 bar = 14.5 psi = 100 kPa

• 1 kg/cm<sup>2</sup> = 98.1 kPa = 14.2 psi = 0.981 bar

• 1 atmosphere (atm) = 101.3 kPa = 14.7 psi

Simple Harmonic Motion

Velocity of P = 
$$\omega \sqrt{R^2 - x^2} \frac{m}{s}$$

# 5.2.5 Stress, Strain And Modulus Of Elasticity

Young's modulus and the breaking stress for selected materials

Material	Young modulus x 10 <sup>11</sup> Pa	Breaking stress x 10 <sup>8</sup> Pa	
Aluminium	0.70	2.4	
Copper	1.16	4.9	
Brass	0.90	4.7	
Iron (wrought)	1.93	3.0	
Mild steel	2.10	11.0	
Glass	0.55	10	
Tungsten	4.10	20	
Bone	0.17	1.8	

# 5.3 Thermodynamics

# 5.3.1 Laws of Thermodynamics

- $\bullet$  W = P $\Delta$ V
- $\bullet \Delta \mathbf{U} = \mathbf{Q} \mathbf{W}$
- $\bullet$  W= nRT lnV<sub>f</sub>/V<sub>i</sub>
- $\bullet Q = Cn\Delta T$
- $\bullet$  C<sub>v</sub>= 3/2R
- $\bullet$  C<sub>p</sub>= 5/2R
- $\bullet$   $C_p/C_v = \gamma = 5/3$
- $\bullet e = 1 Qc/Q_h = W/Q_h$
- $\bullet \, e_c = 1 T_c/T_h$
- $COP = Q_c/W$  (refrigerators)
- $\bullet$  COP =  $Q_h/W$  (heat pumps)
- Wmax=  $(1-T_c/T_h)Q_h$
- $\bullet\,\Delta S=Q/T$

## 5.3.2 Momentum

- $\bullet p = mv$
- $\bullet \sum F = \Delta p / \Delta t$

# 5.3.3 Impulse

$$I = F_{av} \Delta t = mv_f - mv_i$$

## 5.3.4 Elastic and Inelastic collision

- $\bullet m_i v_{1i} + m_2 v_{2i} = m_1 v_{1f} + m_2 v_{2f}$
- (½)  $m_i v_{1i}^2 + (½) m_2 v_{2i}^2 = ½ m_1 v_{1f}^2 + ½ m_2 v_{2f}^2$
- $\bullet m_i v_{1i} + m_2 v_{2i} = (m_1 + m_2) v_f$

## 5.3.5 Center of Mass

- $\bullet x_{cm} = \sum mx/M$
- $V_{cm} = \sum mv/M$
- $\bullet A_{cm} = \sum ma/M$
- $\bullet$  MA<sub>cm</sub> =  $F_{net}$

# 5.3.6 Angular Motion

- $\bullet$  s = r $\theta$
- $\bullet v_t = r\omega$
- $\bullet a_t = r\alpha$
- $\bullet \, a_c = v_t^{\, 2}/r = r\omega^2$
- $\bullet \omega = 2\pi/T$
- 1 rev =  $2\pi$  rad =  $360^{\circ}$

#### For constant $\alpha$

- $\bullet \omega = \omega_0 + \alpha t$
- $\bullet \, \omega^2 = \omega_o^2 + 2\alpha\theta$
- $\bullet \theta = \omega_0 t + \frac{1}{2} \alpha t^2$
- $\bullet \theta = (\omega_o + \omega) \cdot t/2$
- $\bullet$  I =  $\sum$ mr<sup>2</sup>
- $\bullet KE_R = \frac{1}{2}I\omega^2$
- $\bullet\,\tau=rF$
- $\sum \tau = I\alpha$
- $\bullet \ W_R = \tau \theta$
- $\bullet \Gamma = I \omega$
- $\bullet \sum \! \tau = I \alpha$
- $\bullet \, W_R = \tau \theta$
- $\bullet \ \Gamma = I \omega$
- $\bullet L_i = L_f$

# 5.3.7 Conditions of Equilibrium

- $\bullet \sum F_x = 0$
- $\bullet \sum F_v = 0$
- $\sum \tau = 0$  (any axis)

## 5.3.8 Gravity

- $\bullet F = Gm_1m_2/r^2$
- $\bullet T = 2\pi / \sqrt{r^3/GM_s}$
- $\bullet$  G = 6.67 x 10<sup>-11</sup>N-m<sup>2</sup>/kg<sup>2</sup>
- $\bullet g = GM_E / R_E^2$
- $\bullet$  PE =  $Gm_1m_2/r$
- $\bullet v_e = \sqrt{2GM_E/R_E}$
- $\bullet v_s = \sqrt{GM_E/r}$
- $\bullet M_E = 5.97 \times 10^{24} \text{ kg}$
- $\bullet R_E = 6.37 \times 10^6 \text{ m}$

## 5.3.9 Vibrations & Waves

- $\bullet F = -kx$
- $\bullet PE_s = \frac{1}{2}kx^2$
- $\bullet x = A\cos\theta = A\cos(\omega t)$
- $v = -A\omega\sin(\omega t)$
- $a = -A\omega^2 \cos(\omega t)$
- $\bullet \omega = \sqrt{k / m}$
- $\bullet f = 1 / T$
- $\bullet$  T =  $2\pi\sqrt{m}/k$
- $\bullet E = \frac{1}{2}kA^2$
- $\bullet$  T =  $2\pi\sqrt{L}$  / g
- $\bullet v_{\text{max}} = A\omega$
- $\bullet a_{\text{max}} = A\omega^2$
- $\mathbf{v} = \lambda \mathbf{f}$   $\mathbf{v} = \sqrt{\mathbf{F}_{\mathrm{T}}/\mu}$
- $\mu = m/L$
- $\bullet I = P/A$
- $\beta = 10\log(I/I_0)$
- $\bullet I_o = 1 \times 10^{-12} \text{ W/m}^2$
- $\vec{f} = f[(1 \pm v_0/v)/(1 \mu v_s/v)]$
- Surface area of the sphere =  $4\pi r^2$
- Speed of sound waves = 343 m/s

# 5.3.10 Standing Waves

- $\bullet f_n = nf_1$
- $f_n = nv/2L$  (air column, string fixed both ends) n = 1,2,3,4...
- $f_n = nv/4L$  (open at one end) n = 1,3,5,7...

## 5.3.11 Beats

$$\bullet f_{beats} = |f_1 - f_2|$$

- Fluids
- $\bullet \rho = m/V$
- $\bullet P = F/A$
- $\bullet P_2 = P_1 + \rho g h$
- $\bullet P_{atm} = 1.01 \text{ x } 10^5 Pa = 14.7 \text{ lb/in}^2$
- $F_B = \rho_f Vg = W_f$  (weight of the displaced fluid)
- $\rho_o/\rho_f = V_f/V_o$  (floating object)
- $\rho_{\text{water}} = 1000 \text{ kg/m}^3$
- $\bullet W_a = W F_B$

Equation of Continuity: Av = constantBernoulli's equation:  $P + \frac{1}{2} \rho v^2 + \rho gy = 0$ 

## 5.3.12 Temperature and Heat

- $\bullet$  T<sub>F</sub>= (9/5) T<sub>C</sub>+32
- $T_C = 5/9(T_F-32)$
- $\bullet \Delta T_F = (9/5) \Delta T_C$
- $T = T_C + 273.15$
- $\bullet \rho = m/v$
- $\bullet \Delta L = \alpha L_o \Delta T$
- $\bullet \Delta A = \gamma A_o \Delta T$
- $\Delta V = \beta V_o \Delta T \beta = 3\alpha$
- $\bullet Q = mc\Delta T$
- $\bullet$  O = mL
- 1 kcal = 4186 J
- Heat Loss = Heat Gain
- Q =  $(kA\Delta T)t/L$ ,
- $\bullet$  H = Q/t =(kA $\Delta$ T)/L
- $\bullet Q = e\sigma T^4 At$
- $\bullet P = Q/t$
- $\bullet P = \sigma AeT^4$
- P <sub>net</sub>=  $\sigma Ae(T^4-T_S^4)$
- $\bullet \sigma = 5.67 \times 10^{-8} \text{ W/m}^2 \text{K}^4$

## 5.3.13 Ideal Gases

- $\bullet$  PV = nRT
- R = 8.31 J/mol K
- $\bullet$  PV = NkT
- $N_A = 6.02 \times 10^{23}$  molecules/mol
- $k = 1.38 \times 10^{-23} \text{ J/K}$
- $\bullet M=N_Am$
- $(KE)_{av} = (1/2mv^2)_{av} = 3/2kT$
- U = 3/2NkT = 3/2nRT

## 5.3.14 Elastic Deformation

- $\bullet P = F/A$
- $\bullet Y = FL_0/A\Delta L$
- $\bullet$  S = Fh/A $\Delta$ x
- $\bullet B = -V_o \Delta F / A \Delta V$
- Volume of the sphere =  $4\pi r^3/3$
- 1 atm =  $1.01 \times 10^5$  Pa

## 5.3.15 Temperature Scales

- $^{\circ}$ C = 5/9 ( $^{\circ}$ F 32)
- ${}^{\circ}F = (9/5) {}^{\circ}C + 32$
- $\bullet$  °R = °F + 460 (R Rankine)
- $\bullet$  K =  $^{\circ}$ C + 273 (K Kelvin)

## 5.3.16 Sensible Heat Equation

- $Q=mc\Delta T$
- M=mass
- C=specific heat
- $\Delta T$ =temperature chance

## 5.3.17 Latent Heat

- Latent heat of fusion of ice = 335 kJ/kg
- Latent heat of steam from and at  $100^{\circ}\text{C} = 2257 \text{ kJ/kg}$
- 1 tonne of refrigeration = 335 000 kJ/day = 233 kJ/min

# 5.3.18 Gas Laws

Boyle's Law

When gas temperature is constant

PV = constant or

$$P_1V_1 = P_2V_2$$

Where P is absolute pressure and V is volume

#### Charles' Law

When gas pressure is constant,

$$\frac{V}{T} = const.$$

or

$$\frac{V_1}{T_1} = \frac{V_2}{T_2}$$

where V is volume and T is absolute temperature

## Gay-Lussac's Law

When gas volume is constant,

$$\frac{P}{T} = const.$$

or

$$\frac{P_1}{T_1} = \frac{P_2}{T_2}$$

where P is absolute pressure and T is absolute temperature

#### General Gas Law

$$\frac{P_1 V_1}{T_1} = \frac{P_2 V_2}{T_2} = const.$$

P V = m R T where P = absolute pressure (kPa)

 $V = volume (m^3)$ 

T = absolute temp (K)

m = mass (kg)

R = characteristic constant (kJ/kgK)

Also

PV = nRoT where P = absolute pressure (kPa)

 $V = volume (m^3)$ 

T = absolute temperature K

N =the number of kmoles of gas

Ro = the universal gas constant 8.314 kJ/kmol/K

# 5.3.19 Specific Heats Of Gases

GAS	Specific Heat at Constant Pressure kJ/kgK or kJ/kg °C	Specific Heat at Constant Volume kJ/kgK or kJ/kg °C	Ratio of Specific γ= cp / cv
Air	1.005	0.718	1.40
Ammonia	2.060	1.561	1.32
Carbon Dioxide	0.825	0.630	1.31
Carbon	1.051	0.751	1.40

GAS	Specific Heat at Constant Pressure kJ/kgK or kJ/kg °C	Specific Heat at Constant Volume kJ/kgK or kJ/kg °C	Ratio of Specific γ= cp / cv
Monoxide			
Helium	5.234	3.153	1.66
Hydrogen	14.235	10.096	1.41
Hydrogen Sulphide	1.105	0.85	1.30
Methane	2.177	1.675	1.30
Nitrogen	1.043	0.745	1.40
Oxygen	0.913	0.652	1.40
Sulphur Dioxide	0.632	0.451	1.40

# 5.3.20 Efficiency of Heat Engines

Carnot Cycle

$$\eta = \frac{T_1 - T_2}{T_1}$$

where  $T_1$  and  $T_2$  are absolute temperatures of heat source and sink

Air Standard Efficiencies

Spark Ignition Gas and Oil Engines (Constant Volume Cycle)

$$\eta = 1 - \frac{1}{r_v^{(\gamma - 1)}}$$

 $r_v$ = compression ratio

 $\gamma$  = specific heat (constant pressure) / Specific heat (constant volume)

Diesel Cycle

$$\eta = 1 - \frac{R\gamma - 1}{r_v^{\gamma - 1}\gamma(R - 1)}$$

Where r = ratio of compression

R = ratio of cut-off volume to clearance volume

High Speed Diesel (Dual-Combustion) Cycle

$$\eta = 1 \frac{k\beta^{\gamma} - 1}{r_{v}^{\gamma - 1} [(k - 1) + \gamma k(\beta - 1)]}$$

Where  $r_v$ = cylinder volume / clearance volume

 $k = absolute \ pressure \ at \ the \ end \ of \ constant \ V \ heating \ (combustion) \ / \ absolute \ pressure \ at the beginning of \ constant \ V \ combustion$ 

 $\beta = volume$  at the end of constant P heating (combustion) / clearance volume

Gas Turbines (Constant Pressure or Brayton Cycle)

$$\eta = 1 - \frac{1}{r_p \left(\frac{\gamma - 1}{\gamma}\right)}$$

where  $r_p$  = pressure ratio = compressor discharge pressure / compressor intake pressure

# 5.3.21 Heat Transfer by Conduction

Material	Coefficient of Thermal Conductivity W/m °C
Air	0.025
Brass	104
Concrete	0.85
Cork	0.043
Glass	1.0
Iron, cast	70
Steel	60
Wallboard, paper	0.076
Aluminum	206
Brick	0.6
Copper	380
Felt	0.038
Glass, fibre	0.04
Plastic, cellular	0.04
Wood	0.15

## 5.3.22 Thermal Expansion of Solids

Increase in length = L  $\alpha$  (T<sub>2</sub> – T<sub>1</sub>)

Where L = original length

 $\alpha$  = coefficient of linear expansion

 $(T_2 - T_1)$  = rise in temperature

Increase in volume =  $V \beta (T_2 - T_1)$ 

Where V = original volume

 $\beta$  = coefficient of volumetric expansion

 $(T_2 - T_1)$  = rise in temperature

Coefficient of volumetric expansion = Coefficient of linear expansion  $\times$  3

 $\beta = 3a$ 

# 5.3.23 Chemical Heating Value of a Fuel

Chemical Heating Value MJ per kg of fuel =  $33.7C + 144(H_2 - \frac{O_2}{8}) + 9.3S$ 

C is the mass of carbon per kg of fuel

H<sub>2</sub> is the mass of hydrogen per kg of fuel

O2 is the mass of oxygen per kg of fuel

S is the mass of sulphur per kg of fuel

Theoretical Air Required to Burn Fuel

Air (kg per kg of fuel) = 
$$\left[\frac{8}{3}C + 8(H_2 - O_2) + S\right]\frac{100}{23}$$

Air Supplied from Analysis of Flue Gases

Air in kg per kg of fuel = 
$$\frac{N_2}{33(CO_2 + CO)} \times C$$

Boiler Formulae

Equivalent evaporation = 
$$\frac{m_s (h_1 - h_2)}{2257kj/kg}$$

Factor of evaporation = 
$$\frac{(h_1 - h_2)}{2257kj/kg}$$

**Boiler Efficiency** 

$$\frac{m_s(h_1 - h_2)}{mf \times (calorific value)}$$

### Where

 $m_s = mass flow rate of steam$ 

 $h_1$  = enthalpy of steam produced in boiler

 $h_2$  = enthalpy of feedwater to boiler

 $m_f$  = mass flow rate of fuel

Name of	Value	p.	-V-T Relationsh	ips	11444-4	Wasta dana	Change in	Change in	Change in	
process	of n	P-V	Т-Р	T-V	Heat added	Work done	Internal Energy	Enthalpy	Entropy	
Constant Volume V=Constant	8		$\frac{T_1}{T_2} = \frac{P_1}{P_2}$		$mc_v(T_2-T_1)$	0	$mc_{v}(T_{2}-T_{1})$	$mc_p(T_2-T_1)$	$mc_v \log_e \left(\frac{T_2}{T_1}\right)$	
Constant pressure P=Pressure	0			$\frac{T_1}{T_2} = \frac{V_1}{V_2}$	$mc_p(T_2-T_1)$	P(V <sub>2</sub> -V <sub>1</sub> )	$mc_{v}(T_{2}-T_{1})$	$mc_p(T_2-T_1)$	$mc_n \log_e \left(\frac{T_2}{T_1}\right)$	
Isothermal T=Constant	1	$\frac{P_1}{P_2} = \frac{V_2}{V_1}$			$mRT \log_e \left(\frac{P_1}{P_2}\right)$	$mRT \log_e \left(\frac{P_1}{P_2}\right)$	0	0	$mR\log_e\left(\frac{P_1}{P_2}\right)$	
Isentropic S=Constant	γ	$\frac{P_1}{P_2} = \left[\frac{V_2}{V_1}\right]^{\gamma}$	$\frac{T_1}{T_2} = \left[\frac{P_1}{P_2}\right]^{\frac{\gamma - l}{\gamma}}$	$\frac{T_1}{T_2} = \left[\frac{V_2}{V_1}\right]^{\gamma - 1}$	0	$mc_v(T_1-T_2)$	$mc_{v}(T_{2}-T_{1})$	$mc_p(T_2-T_1)$	0	
Polytropic PV <sup>n</sup> = Constant	n	$\frac{P_1}{P_2} = \left[\frac{V_2}{V_1}\right]^n$	$\frac{T_1}{T_2} = \left[\frac{P_1}{P_2}\right]^{\frac{n-l}{n}}$	$\frac{T_1}{T_2} = \left[\frac{V_2}{V_1}\right]^{n-1}$	$mc_n(T_2-T_1)$	$\frac{mR}{n-1}(T_1-T_2)$	$mc_{v}(T_{2}-T_{1})$	$mc_p(T_2-T_1)$	$mc_n \log_e \left(\frac{T_2}{T_1}\right)$	

# Thermodynamic Equations for perfect gases

\*Can be used for reversible adiabatic processes

 $c_v$  = Specific heat at constant volume, kJ/kgK  $c_p$  = Specific heat at constant pressure, kJ/kgK

$$c_{\rm m}$$
 = Specific heat for polytropic process =  $c_{\rm v} \left( \frac{\gamma - n}{1 - n} \right) kJ / kgK$ 

H = Enthalpy, kJ

 $\gamma$  = Isentropic Exponent,  $c_p/c_v$ 

n = polytropic exponent

P = Pressure, kPa

R = Gas content, kJ/kgK

S = Entropy, kJ/K

T = Absolute Temperature,  $K = 273 + ^{\circ}C$ 

U = Internal Energy, kJ

 $V = Volume, m^3$ 

m = Mass of gas, kg

Specific Heat and Linear Expansion of Solids	Mean Specific Heat between 0°C and 100°C kJ/kgK or kJ/kg°C	Coefficient of Linear Expansion between 0°C and 100°C (multiply by 10 <sup>-6</sup> )			
Aluminum	0.909	23.8			
Antimony	0.209	17.5			
Bismuth	0.125	12.4			
Brass	0.383	18.4			
Carbon	0.795	7.9			
Cobalt	0.402	12.3			
Copper	0.388	16.5			
Glass	0.896	9.0			
Gold	0.130	14.2			
Ice (between -20°C & 0°C)	2.135	50.4			
Iron (cast)	0.544	10.4			
Iron (wrought)	0.465	12.0			
Lead	0.131	29.0			
Nickel	0.452	13.0			
Platinum	0.134	8.6			
Silicon	0.741	7.8			
Silver	0.235	19.5			
Steel (mild)	0.494	12.0			
Tin	0.230	26.7			
Zinc	0.389	16.5			

# Specific Heat and Volume Expansion for Liquids

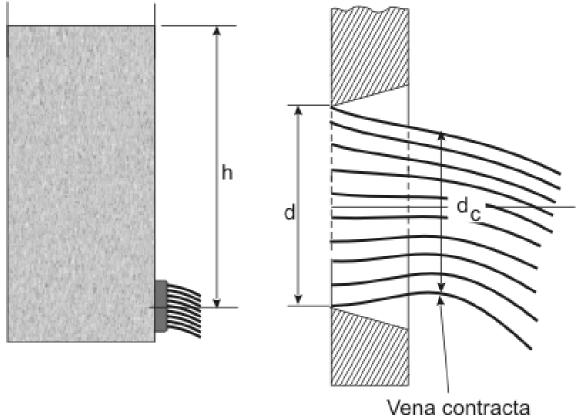
Liquid	Specific Heat (at 20°C) KJ/kgK or kJ/kg°C	Coefficient of Volume Expansion (Multiply by 10 <sup>-4</sup> )
Alcohal	2.470	11.0
Ammonia	0.473	
Benzine	1.138	12.4
Carbon Dioxide	3.643	1.82
Mercury	0.139	1.80
Olive oil	1.633	
Petroleum	2.135	
Gasoline	2.093	12.0
Turpentine	1.800	9.4
Water	4.183	3.7

## 5.4 Fluid Mechanics

## 5.4.1 Discharge from an Orifice

Let A = cross-sectional area of the orifice =	$\frac{\pi}{4}d^2$
And Ac = cross-sectional area of the jet at the vena conrtacta	$\frac{\pi}{4}d_c^2$
Then Ac = CcA	Or $C_c = \frac{A_c}{A} = \left(\frac{d_c}{d}\right)^2$

Where C<sub>c</sub> is the coefficient of contraction



At the vena contracta, the volumetric flow rate Q of the fluid is given by

- $\bullet$  Q = area of the jet at the vena contracta  $\cdot$  actual velocity =  $A_cV$
- $\bullet \text{ Or } Q = C_c A C_v \sqrt{2gh}$
- Typically, values for Cd vary between 0.6 and 0.65
- Circular orifice:  $Q = 0.62 \text{ A } \sqrt{2}\text{gh}$
- Where Q = flow (m<sup>3</sup>/s) A = area (m<sup>2</sup>) h = head (m)
- Rectangular notch: Q = 0.62 (B · H)  $2/3 \sqrt{2gh}$

Where B = breadth (m) H = head (m above sill)

Triangular Right Angled Notch:  $Q = 2.635 \text{ H}^{5/2}$ 

Where H = head (m above sill)

## 5.4.2 Bernoulli's Theory

$$H = h + \frac{P}{w} + \frac{v^2}{2g}$$

H = total head (meters)

w =force of gravity on 1  $m^3$  of fluid (N)

h = height above datum level (meters)

v = velocity of water (meters per second)

 $P = pressure (N/m^2 or Pa)$ 

Loss of Head in Pipes Due to Friction

Loss of head in meters =  $f \frac{L}{d} \frac{v^2}{2g}$ 

L = length in meters

v = velocity of flow in meters per second

d = diameter in meters

f = constant value of 0.01 in large pipes to 0.02 in small pipes

# 5.4.3 Actual pipe dimensions

Nominal pipe size (in)	Outside diameter (mm)	diameter diameter		Flow area (m²)		
1/8	10.3	6.8	1.73	3.660 × 10 <sup>-5</sup>		
1/4	13.7	9.2	2.24	6717 × 10 <sup>-5</sup>		
3/8	17.1	12.5	2.31	1.236 × 10 <sup>-4</sup>		
1/2	21.3	15.8	2.77	1.960 × 10 <sup>-4</sup>		
3/4	26.7 20		2.87	3.437 × 10 <sup>-4</sup>		
1	1 33.4		3.38	5.574 × 10 <sup>-4</sup>		
11⁄4	11/4 42.2		3.56	9.653 × 10 <sup>-4</sup>		
11/2	48.3 40.9		3.68	1.314 ×10 <sup>-3</sup>		
2	60.3	52.5		2.168 × 10 <sup>-3</sup>		

Nominal pipe size (in)	Outside diameter (mm)	diameter diameter thickness		Flow area (m²)
21/2	73.0	62.7	5.16	3.090 × 10 <sup>-3</sup>
3	88.9	77.9	5.49	4.768 × 10 <sup>-3</sup>
31/2	101.6	90.1	5.74	6.381 × 10 <sup>-3</sup>
4	114.3	102.3	6.02	8.213 × 10 <sup>-3</sup>
5	5 141.3		6.55	1.291 × 10 <sup>-2</sup>
6	168.3	154.1	7.11	1.864 × 10 <sup>-2</sup>
8	219.1	202.7	8.18	3.226 × 10 <sup>-2</sup>
10	273.1	254.5	9.27	5.090 × 10 <sup>-2</sup>
12	323.9	303.2	10.31	7.219 × 10 <sup>-2</sup>
14	355.6	333.4	11.10	8.729 × 10 <sup>-2</sup>
16	406.4	381.0	12.70	0.1140
18	18 457.2		14.27	0.1443
20	20 508.0		15.06	0.1794
24	609.6	574.7	17.45	0.2594

# **Chapter 6**

# References

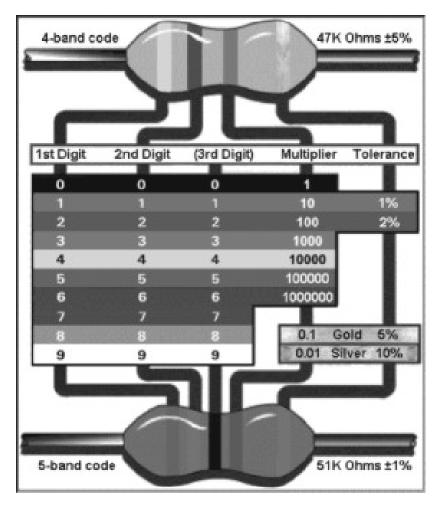
# **6.1 Periodic Table of Elements**

A 1																	8A 18
1 H 1.00 8	2A 2											3A 13	4A 14	5A 15	6A 16	7A 17	2 He 4.00 3
3 Li 6.94 1	4 Be 9.01 2											5 B 10.8 1	6 C 12.0 1	7 N 14.0 1	8 O 16.0 0	9 F 19.0 0	10 Ne 20.1 8
11 Na 22.9 9	12 Mg 24.3 1	3B 3	4B 4	5B 5	6B 6	7B 7	8B 8	8B 9	8B 10	1B 11	2B 12	13 Al 26.9 8	14 Si 28.0 9	15 P 30.9 7	16 S 32.0 7	17 Cl 35.4 5	18 Ar 39.9 5
19 K 39.1 0	20 Ca 40.0 8	21 Sc 44.9 6	22 Ti 47.9 0	23 V 50.9 4	24 Cr 52.0 0	25 Mn 54.9 4	26 Fe 55.8 5	27 Co 58.9 3	28 Ni 58.7 0	29 Cu 63.5 5	30 Zn 65.3 8	31 Ga 69.7 2	32 Ge 72.5 9	33 As 74.9 2	34 Se 78.9 6	35 Br 79.9 0	36 Kr 83.8 0
37 Rb 85.4 7	38 Sr 87.6 2	39 Y 88.9 1	40 Zr 91.2 2	41 Nb 92.9 1	42 Mo 95.9 4	43 Tc 97.9	44 Ru 101. 1	45 Rh 102. 9	46 Pd 106. 4	47 Ag 107. 9	48 Cd 112. 4	49 In 114. 8	50 Sn 118. 7	51 Sb 121. 8	52 Te 127. 6	53 I 126. 9	54 Xe 131. 3
55 Cs 132. 9	56 Ba 137. 3	57 La 138. 9	72 Hf 178. 5	73 Ta 180. 9	74 W 183. 8	75 Re 186. 2	76 Os 190. 2	77 Ir 192. 2	78 Pt 195. 1	79 Au 197. 0	80 Hg 200. 6	81 TI 204. 4	82 Pb 207. 2	83 Bi 209. 0	84 Po (209)	85 At (210)	86 Rn (222)
87 Fr (223)	88 Ra 226. 0	89 Ac 227. 0	104 Rf (261)	105 Db (262)	106 Sg (266)	107 Bh (264)	108 Hs (265)	109 Mt (268)									

58	8	59	60	61	62	63	64	65	66	67	68	69	70	71
C	e	Pr	Nd	Pm	Sm	Eu	Gd	Tb	Dy	Но	Er	Tm	Yb	Lu
14	0.	140.	144.	(145)	150.	152.	157.	158.	162.	164.	167.	168.	173.	175.
1	.	9	2		4	0	3	9	5	9	3	9	0	0
90	0	91	92	93	94	95	96	97	98	99	100	101	102	103
Th	h	Pa	U	Np	Pu	Am	Cm	Bk	Cf	Es	Fm	Md	No	Lr
23	2.	231.	238.	237.	(244)	(243)	(247)	(247)	(251)	(252)	(257)	(258)	(259)	(262)
0	)	0	0	0										

# 6.2 Resistor Color Coding

Color	Value
Black	0
Brown	1
Red	2
Orange	3
Yellow	4
Green	5
Blue	6
Violet / Purple	7
Grey	8
White	9



Courtesy: Dick Smith Electronics, Australia

### **ABOUT IDC Technologies**

As one of the world's leading engineering and technology training. consulting and publishing companies, IDC Technologies' strength lies in providing practical and useful technical training for engineers, technicians and other technical personnel. Your business grows by developing the skills and expertise of your most important asset - your people. For the past 12 years, we have helped our clients in achieving their business objectives by developing their people.

We specialize in the fields of electrical systems, industrial data communications, telecommunications, automation and control, mechanical engineering, project and financial management and are continually adding to our portfolio of over 140 different workshops. Our instructors are highly respected in their fields of expertise and in the last ten years have trained over 140,000 engineers, technicians and other technical personnel. With offices conveniently located worldwide, IDC Technologies has an enthusiastic team of professional engineers, technicians and support staff who are committed to providing the highest quality of training, publishing and consultancy services.

Our worldwide offices are located in: Australia

Canada Ireland New Zealand Singapore South Africa United Kingdom

USA

For more information visit our website: www idc-online com or email us on idc@idc-online com

### **Training Workshops and Books**

#### **Data Communications & Networking**

Practical Data Communications & Networking for Engineers and Technicians

Practical DNP3, 60870.5 & Modern SCADA Communication Systems

Practical Troubleshooting & Problem Solving of Ethernet Networks

Practical FieldBus and Device Networks for Engineers and Technicians

Practical Fiber Optics for Engineers and Technicians

Practical Troubleshooting & Problem Solving of Industrial Data Communications

Practical Industrial Networking for Engineers & Technicians

Practical TCP/IP and Ethernet Networking for Industry

Practical Fundamentals of Telecommunications and Wireless Communications

Practical Radio & Telemetry Systems for Industry

Practical TCP/IP Troubleshooting & Problem Solving for Industry

Practical Wireless Networking Technologies for Industry

Practical Routers & Switches (Including TCP/IP & Ethernet) for Engineers and Technicians

Best Practice in Industrial Data Communications Systems

Practical Fundamentals of VOICE over IP (VoIP) for Engineers & Technicians

Practical Troubleshooting, Design & Selection of Fiber Optic Systems for Industry

Troubleshooting Industrial Ethernet & TCP/IP Networks

Back to Basics Wireless Networking & Telemetry Systems for Industry

Wireless Networking & Radio Telemetry Systems for Industry

#### **Flectrical Power**

Practical Electrical Network Automation & Communication Systems

Practical Troubleshooting of Electrical Equipment and Control Circuits

Practical Grounding/Earthing, Bonding, Lightning & Surge Protection

Practical High Voltage Safety Operating Procedures for Engineers and Technicians

Practical Power Distribution

Practical Power Quality: Problems & Solutions

Practical Power Systems Protection for Engineers and Technicians

Practical Variable Speed Drives for Instrumentation and Control Systems

Practical Electrical Wiring Standards - IEE BS7671 - 2001 Edition

Practical Wind & Solar Power - Renewable Energy Technologies

Practical Distribution & Substation Automation (incl. Communications) for Electrical Power Systems

Safe Operation & Maintenance of Circuit Breakers and Switchgear

Troubleshooting, Maintenance and Protection of AC Electrical Motors & Drives

Practical Power Transformers - Operation and Maintenance

Lightning, Surge Protection and Earthing of Electrical & Electronic Systems

#### Electronics

Practical Digital Signal Processing Systems for Engineers and Technicians

Practical Embedded Controllers: Troubleshooting and Design

Practical EMC and EMI Control for Engineers and Technicians

Practical Industrial Electronics for Engineers and Technicians

Practical Image Processing and Applications

Practical Shielding, EMC/EMI, Noise Reduction, Earthing and Circuit Board Layout of Electronic Systems

Practical Power Electronics & Switch Mode Power Supply Design for Industry

#### Information Technology

Industrial Network Security for SCADA, Automation, Process Control and PLC Systems Practical Web-Site Development & E-Commerce Systems for Industry

#### **Chemical Engineering**

Practical Fundamentals of Chemical Engineering

#### Instrumentation, Automation & Process Control

Practical Analytical Instrumentation in On-Line Applications

Practical Alarm Systems Management for Engineers and Technicians

Troubleshooting Programmable Logic Controller's for Automation and Process Control

Practical Batch Management & Control (Including S88) for Industry

Practical Boiler Control and Instrumentation for Engineers and Technicians

Practical Programming for Industrial Control - using ( IEC 1131-3 and OPC )

Practical Troubleshooting of Data Acquisition & SCADA Systems for Engineers and Technicians

Practical Industrial Flow Measurement for Engineers and Technicians

Practical Hazons, Trips and Alarms

Practical Hazardous Areas for Engineers and Technicians

A Practical Mini MBA in Instrumentation and Automation

Practical Instrumentation for Automation and Process Control

Practical Intrinsic Safety for Engineers and Technicians

Practical Tuning of Industrial Control Loops

Practical Motion Control for Engineers and Technicians

Practical Fundamentals of OPC (OLE for Process Control)

Practical Process Control for Engineers and Technicians

Practical Process Control & Tuning of Industrial Control Loops

Practical SCADA & Telemetry Systems for Industry

Practical Shutdown & Turnaround Management for Engineers and Managers

Practical Safety Instrumentation & Emergency Shutdown Systems for Process Industries using IEC 61511 and IEC 61508

Practical Fundamentals of E-Manufacturing, Manufacturing Execution Systems (MES) and Supply Chain Management

Practical Industrial Programming using 61131-3 for Programmable Logic Controllers (PLCs)

Control Valve Sizing, Selection and Maintenance

Best Practice in Process, Electrical and Instrumentation Drawings & Documentation Practical Distributed Control Systems (DCS)

#### **Mechanical Engineering**

Practical Fundamentals of Heating, Ventilation & Air-conditioning (HVAC) for Engineers & Technicians

Practical Boiler Plant Operation and Management for Engineers and Technicians

Practical Cleanroom Technology and Facilities for Engineers and Technicians

Practical Hydraulic Systems: Operation and Troubleshooting

Practical Lubrication Engineering for Engineers and Technicians

Practical Safe Lifting Practice and Maintenance

Practical Centrifugal Pumps - Optimizing Performance

Practical Machinery and Automation Safety for Industry

Practical Machinery Vibration Analysis and Predictive Maintenance Practical Pneumatics: Operation and Troubleshooting for Engineers and Technicians

Practical Pumps and Compressors: Control, Operation, Maintenance and Troubleshooting

#### **Project & Financial Management**

Practical Financial Fundamentals and Project Investment Decision Making How to Manage Consultants

Tiow to Manage Consum

Marketing for Engineers and Technical Personnel Practical Project Management for Engineers and Technicians

Practical Specification and Technical Writing for Technical Professionals

### PAST PARTICIPANTS SAY:

"Excellent instructor with plenty of practical knowledge." lan Kemp, ANSTO

"Excellent depth of subject knowledge displayed." Hugh Donohue, AMEC

"Saved hours of trial and error."

"I've gained more useful info from this seminar than any I've previously attended."

Jim Hannen, Wheeling-Misshen Inc.

"This is the 2nd IDC Technologies class I have taken – both have been excellent!"

John Harms, Avista Corporation

"A most enjoyable and informative course. Thank you."
Pat V Hammond, Johnson Matthey PLC

"Written material was about the best I've seen for this type of course. The instructor was able to set an excellent pace and was very responsive to the class."

John Myhill, Automated Control Systems

"Excellent, I have taken a TCP/IP Class before and didn't understand it. After this course, I feel more confident with my newfound knowledge."

John Armbrust, Phelps Dodge

"This was one of the best courses I have ever been on. The instructor was excellent and kept me fully interested from start to finish. Really glad I attended."

Chris Mercer, Air Products

"Very competent and great presenter." David Wolfe, Acromag

"Well presented, excellent material" Stephen Baron, Air Products

"Excellent presentation! Well done."
Brett Muhlhauser, Connell Wagner

"Well compiled technical material." Robert Higgenbotham, Yallourn Energy

"Well presented and the instructor obviously has the practical knowledge to back things up."  $_{\mbox{\scriptsize Mike Mazurak, ANSTO}}$ 

"Great refresher on current practice. Also helped to bring me up to date on new technology."

E. Burnie, Sellotape

"I like the practicality of the workshop." Karl Armfield, Joy Mining

### **TECHNICAL WORKSHOPS**

#### TECHNOLOGY TRAINING THAT WORKS

We deliver engineering and technology training that will maximize your business goals. In today's competitive environment, you require training that will help you and your organization to achieve its goals and produce a large return on investment. With our "Training that Works" objective you and your organization will:

- · Get job-related skills that you need to achieve your business goals
- . Improve the operation and design of your equipment and plant
- · Improve your troubleshooting abilities
- · Sharpen your competitive edge
- · Boost morale and retain valuable staff
- · Save time and money

#### **EXPERT INSTRUCTORS**

We search the world for good quality instructors who have three key attributes:

- 1. Expert knowledge and experience of the course topic
- 2. Superb training abilities to ensure the know-how is transferred effectively and quickly to you in a practical hands-on way
- 3. Listening skills they listen carefully to the needs of the participants and want to ensure that you benefit from the experience Each and every instructor is evaluated by the delegates and we assess the presentation after each class to ensure that the instructor stays on track in presenting outstanding courses.

#### HANDS-ON APPROACH TO TRAINING

All IDC Technologies workshops include practical, hands-on sessions where the delegates are given the opportunity to apply in practice the theory they have learnt.

#### **QUALITY MANUALS**

A fully illustrated workshop manual with hundreds of pages of tables, charts, figures and handy hints, plus considerable reference material is provided FREE of charge to each delegate.

#### ACCREDITATION AND CONTINUING EDUCATION

IDC workshops satisfy criteria for Continuing Professional Development for most engineering professional associations throughout the world (incl. The Institution of Electrical Engineers and Institution of Measurement and Control in the UK, Institution of Engineers in Australia, Institution of Engineers New Zealand)

#### CERTIFICATE OF ATTENDANCE

Each delegate receives a Certificate of Attendance documenting their experience.

#### 100% MONEY BACK GUARANTEE

IDC Technologies' engineers have put considerable time and experience into ensuring that you gain maximum value from each workshop. If by lunch time of the first day you decide that the workshop is not appropriate for your requirements, please let us know so that we can arrange a 100% refund of your fee.

#### **ON-SITE TRAINING**

On-site training is a cost-effective method of training for companies with several employees to train in a particular area. Organizations can save valuable training dollars by holding courses on site, where costs are significantly less. Other benefits are IDC's ability to focus on particular systems and equipment so that attendees obtain the greatest benefit from the training. All on-site workshops are tailored to meet with our client's training requirements and courses can be presented at beginners, intermediate or advanced levels based on the knowledge and experience of the delegates in attendance. Specific areas of interest to the client can also be covered in more detail

#### CUSTOMIZED TRAINING

In addition to standard on-site training, IDC Technologies specializes in developing customized courses to meet our client's training needs. IDC has the engineering and training expertise and resources to work closely with clients in preparing and presenting specialized courses. You may select components of current IDC workshops to be combined with additional topics or we can design a course entirely to your specifications. The benefits to companies in adopting this option are reflected in the increased efficiency of their operations and equipment.

#### ON-SITE & CUSTOMIZED TRAINING

For more information or a FREE proposal please contact our Client Services Manager: Kevin Baker: business@idc-online.com

#### SAVE OVER 50%

#### SPECIALIST CONSULTING

IDC Technologies has been providing high quality specialist advice and consulting for more than ten years to organizations around the world. The technological world today presents tremendous challenges to engineers, scientists and technicians in keeping up to date and taking advantage of the latest developments in the key technology areas. We pride our selves on being the premier provider of practical and cost-effective engineering solutions.

#### PROFESSIONALLY STAFFED

IDC Technologies consists of an enthusiastic and experienced team that is committed to providing the highest quality in consulting services. The company has thirty-five professional engineers; quality focused support staff, as well as a vast resource base of specialists in their relevant fields.

### **CLIENT FOCUS**

IDC's independence and impartiality guarantee that clients receive unbiased advice and recommendations, focused on providing the best technical and economical solutions to the client's specific and individual requirements.

### COMPANIES WHO HAVE BENEFITED FROM IDC TECHNOLOGIES' TRAINING:

#### **AUSTRALIA**

AUR DUCTER • AIR SERVICES • ALCOA • ALINTA GAS • AMPOL REFINERIES •ANSTO • AUSTRALIAN COMMUNICATIONS
AUTHORITY • AUSTRALIAN GEOLOGICAL SOCIETY • AUSTRALIAN RAIL ROAD GROUP • BHP BILLITON • BHP BILLITON • PETROLEUM DIVISION . BHP IRON ORE . BOC GASES . BOEING CONSTRUCTORS INC . BRISBANE CITY COUNCIL . BRITISH AEROSPACE AUSTRALIA • CAMMS AUSTRALIA PTY LTD • CHK WIRELESS TECHNOLOGIES •CI TECHNOLOGIES • CITIWATER TOWNSVILLE • CITY WEST WATER • CIVIL AVIATION AUTHORITY • COMALCO ALUMINIUM • CSIRO • DELTA ELECTRICITY • DEPT OF DEFENCE • DEPT OF TRANSPORT AND WORKS • DSTO • DUKE ENERGY INTERNATIONAL • EMERSON PROCESS MANAGEMENT . ENERGEX . ERG GROUP . ERGON ENERGY . ETSA . FMC FOODTECH PTY LTD . FOOD SCIENCE AUSTRALIA . GHD CONSULTING ENGINEERS • GIPPSLAND WATER •GLADSTONE TAFE COLLEGE • GORDON BROTHERS INDUSTRIES LTD \*GOSFORD CITY COUNCIL \* GREAT SOUTHERN ENERGY \* HAMERSLEY IRON \*HEWLETT PACKARD \* HOLDEN \* HOLDEN LTD \* HONEYWELL \* I&E SYSTEMS PTY LTD \* INTEGRAL ENERGY \* KALGOORLIE NICKEL SMELTER \* METRO BRICK- MILLENIUM CHEMICALS • MISSION ENERGY • MT ISA MINES • MURDOCH LINIVERSITY • MURDOCH LINIVERSITY • NABALCO • NEC • NHP ELECTRICAL MILSON ELECTRIC • NORMANDY GOLD • NORTH PARKES MINES • NU-LEC INDUSTRIES AUSTRALIA LTD • PARKER HANNAFIN • PEAK GOLD MINES • PHARMACIA & UPJOHN • POWER & WATER AUTHORITY NT (PAWA) • POWERCOR • POWERLINK • PROSPECT ELECTRICITY • QETC • QUEENSLAND ALUMINA • RAAF AIRCRAFT RESEARCH AND DEVELOPMENT UNIT • RAAF BASE WILLIAMTOWN • RAYTHEON • RGC MINERAL SANDS • RLM SYSTEMS • ROBE RIVER IRON ASSOCIATES • ROYAL DARWIN HOSPITAL • SANTOS LTD •SCHNEIDER ELECTRIC • SHELL - CLYDE REFINERY • SNOWY MOUNTAIN HYDRO• SPC FRUIT • STANWELL POWER STATION • TELSTRA • THOMPSON MARCONI SONAR • TIWEST • TRANSEND NETWORKS PTY LTD • UNCLE BENS • VISION FIRE & SECURITY • WESFARMERS CSBP • WESTERN POWER • WESTRAIL • WMC - KALGOORLIE NICKEL SMELTER • WMC FERTILIZERS • WOODSIDE • WORSLEY ALUMINA • WYONG SHIRE • YOKOGAWA AUSTRALIA

DE BEERS - JWANENG MINE • DE BEERS - ORAPA MINE

AECL • AIRCOM INDUSTRIES (76) LTD • ATCO ELECTRIC • BC GAS - CANADA •BC HYDRO • BOMBARDIER • CITY OF LONDON -ONTARIO • CITY OF OTTAWA • CITY OF SASKATOON • CONOCO CANADA LIMITED • DEPT OF NATIONAL DEFENCE - CANADA • ENBRIDGE PIPELINES • ENMAX • FORD ELECTRONICS MANUFACTURING PLANT • GE ENERGY SERVICES • GENERAL MOTORS \*GUILLEVIN AUTOMATION \* HUSKY OIL \* IMC LTD \* IMPERIAL OIL \* INCO LTD \*KALPEN VACHHARAJANI \* KEYANO COLLEGE \* LABRADOR HYDRO • MANITOBA HYDRO • MANITOBA LOTTERIES CORP • MEMORIAL UNIVERSITY OF NEW FOUNDLAND • MILLTRONICS • NEW BRUNSWICK POWER • NOVA CHEMICALS • NXTPHASE CORPORATION - VANCOUVER • ONTARIO HYDRO • OTTAWA HYDRO• PETRO CANADA • POWER MEASUREMENT LTD • SASKATCHEWAN POWER • SPARTAN CONTROLS • STONE CONSOLIDATED • STORA • SUNCOR ENERGY • SYNCRUDE • TELUS • TRANS CANADA PIPELINES • TROJAN TECHNOLOGIES •WASCANA ENERGY • WEST COAST ENERGY • WEYERHAUSER

#### FRANCE

SCHLUMBERGER

#### INDIA

MASIBLIS

#### IRFI AND

BAYER DIAGNOSTICS • ESB DISTRIBUTION • INTEL • IRISH CEMENT • JANNSEN PHARMACEUTICALS LTD • MICROSOL LIMITED • PFIZER • PILZ IRELAND •PROSCON ENGINEERING

#### KOREA

LIS DEPT OF THE ARMY

#### MAI AWI

DWANGA SUGAR CORPORATION GERMAN MAI AVSIA INSTITUTE

## MALAYSIA

ZEALAND NAVY • THE UNIVERSITY OF AUCKLAND •

#### NAMIBIAN BROADCASTING CORPORATION • NAMPOWER • NAMWATER

ACI PACKAGING • AJ GREAVES • ANCHOR PRODUCTS • AUCKLAND REGIONAL COUNCIL • BALLANCE AGRI NUTRIENTS • CONTACT ENERGY • ENZAFOODS NZ LTD • ERICCSON • FISHER & PAYKEL • GEC ALSTHOM • JAMES HARDIE • METHANEX NZ LTD • NATURAL GAS NZ • NZ MILK PRODUCTS • NZ WATER AND WASTE ASSOC • NORSKE SKOG • NZ ALUMINIUM SMELTERS • NZ REFINING CO • PAN PAC FOREST PRODUCTS • POWERCO • ROCKWELL NZ • ROTORUA DISTRICT COUNCIL • ROYAL NEW

#### SAUDI ARABIA

SALIDI ELECTRIC COMPANY

#### SINGAPORE

ACTIVEMEDIA INNOVATION PTE LTD • FLOTECH CONTROLS • LAND TRANSPORT AUTHORITY • NGEE ANN POLYTECHNIC • OWER SERAYA I TD • WESTINGHOLISE • YOKOGAWA SINGAPORE

#### SOUTH AFRICA

MANTOLA DISTRICT COUNCIL - ANGLO AMERICAN - BATEMAN METALS - CALTEX REFINERIES - CHEVRON ANGOLA - COLUMBUS STANLESS - DE BEERS (MERRIEY) OF BEERS VENETIA MINE - DEBEERS DEBETCH - UDRIEN METRO- EAST DIRECTURED OF THE COLUMBUS STANLESS - DE BEERS (MERRIE - DEBERS VENETIA MINE - DEBEERS DEBETCH - DEPARTMENT METALS DE DIRECTURED OF THE COLUMBUS STANLESS - CHEVREN OF METALS - SCHOOL - CRINTER - WARDON - CHEVREN ON A METAL - SCHOOL FRATET - MOSSIAS - MANAGUS ANDS - NESTLE - NEOMATI MINE - OMNA FERTILISERS - CRISCOM- OTS - PALASORA MINIS - POTGIETERUS MUNICIPALITY - PROCONCE PTU TLO FRADE VARTER BOADD - NO INCHARDS SANDS - MANAGUS - PROCESS - SAND DURBAN - ASOC COLI - SASOL MAN FOLTATING EQUIPMENT - SASOL SYNTHETIC PIELS - SATTAN - SELDINA FERES - SAPPI DURBAN - SACC COLI - SASOL MAN FOLTATING EQUIPMENT - SASOL SYNTHETIC PIELS - SATTAN - SELDINA - COLUMBUS - SAND SAND - METALS - MOSSIAS - MANAGUS - M

### SWAZILAND

SIMUNYE SUGAR

#### TANZANIA

GOLDEN PRIDE MINE

#### LINITED ARAB EMIRATES

FUROMATECH • PROMIS GROUP

#### LINITED KINGDOM

24 SEVEN + ARR AUTOMATION LTD + AFR RIANTA + AIR PRODUCTS + ALLEN STEAM TURRINES/ROLLS ROYCE + ALLIED COLLOIDS • ALLIED DISTILLERS • ALSTOM • AMEC DESIGN & MANAGEMENT • BAE SYSTEMS • BAILEY ICS • BBC ENGINEERING • BECHTEL • BNFL - MAGNOX GENERATION • BP CHEMICALS • BRITISH AMERICAN TOBACCO • BRITISH ENERGY • BRITISH GAS • BRITISH STEEL • CEGELEC • CERESTAR • COE LTD • CONOCO • CORBY POWER STATION • CORUS GROUP PLC • CRODA LEEK LTD • CRUICKSHANKS LTD • DARESBURY LABORATORIES • DATEL RAIL SYSTEMS • DRAX POWER STATION • ELF EXPLORATION UK PLC • ENERGY LOGISTICS • EURO TUNNEL • EUROTHERM • EUROTUNNEL • EVESHAM MICROS • EXPRO NORTH SEA LTD . EXULT LTD . FIRST ENGINEERING LTD . FISHER ROSEMOUNT . GEC METERS . GENESIS OIL & GAS CONSULTANTS • GLAXO CHEM • GLAXO SMITH KLINE • GLAXO WELLCOME • GRAMPION REGIONAL COUNCIL • GREAT YARMOUTH POWER • HALLIBURTON KBR • HAMWORHTY COMBUSTION • HONEYWELL • ABERDEEN • HONEYWELL BRACKNELL • ICI NOBEL ENTERPRISES • ICS TRIPLEX • IGGESUND PAPER BOARD • INMARSAT LTD • INSTEM LIMITED • JOHN BROWN ENGINEERING . JOHNSON MATTHEY . KODAK . KVAERNER ENERGY . LEVER FABRIGE . LINDSAY OIL REFINERY . LLOYDS . LOGICA • LUCAS AEROSPACE • MERSEY TUNNELLS • METHODE ELECTRONICS • METTLER TOLEDO • MILLTRONICS • MOBIL OIL . MONTELL . MWH GLOBAL . NDC INFRARED . NEC SEMICONDUCTORS . NISSAN UK . NORTHERN LIGHTHOUSE BOARD . OKI EUROPE LTD • ORGANON LABORATORIES LTD • PHARMA SITE ENGINEERING • PHILLIPS PETROLEUM • POWERGEN • QINETIQ • RAIL TRACK SYSTEMS • RIG TECH • ROBERTS & PARTNERS • ROLLS ROYCE • ROVER GROUP • RUGBY CEMENT • SCOTTISH COURAGE • SCOTTISH HYDRO ELECTRIC PLC • SCOTTISH POWER • SHELL CHEMICALS • SHELL UK EXPLORATION & PRODUCTION • SHOTTON PAPER PLC • SIEMENS - AUTOMATION & DRIVES • STRATHCLYDE WATER • SUN VALLEY POULTRY • SWALEK • TEXACO PEMBROKE • THAMES WATER • TMD TECHNOLOGIES LTD • TOTAL OIL MARINE • TOYOTA UK • TRANSCO • TRANSCO LOCKERLEY COMPRESSOR • TREND CONTROL SYSTEMS LTD • UKAEA • UNITED KINGDOM PAPER • VG GAS • VICTREX PLC • VSEC • WATER SERVICE • VARROW SHIPRI III DERS • VORKSHIRE ELECTRIC • VORKSHIRE ELECTRIC

#### IISA

AGW INCORPORATED - AERO SYSTEMS - NASA - AK STEEL CORPORATION - ALCATEL - ALLEN BRADLEY - AMERICAN ELECTRIC POWERRADISSON AIRPORTH HOTEL - AMERIN INCORPORATE - AND ESPERIOL CORPORATION - ARROW INTERNATIONAL - ASTRA ZENECA PHARMACEUTICALS - AVESTA COMPORATION - DEBING BOWATER NEWSPRINT - CENTRAL BRIEFOR - DECIDIOR - ASTRA ZENECA PHARMACEUTICALS - AVESTA COMPORATION - DEBING BOWATER NEWSPRINT - CENTRAL MONTORS - HARMISCHEGER - HOME STAKE MINING CO - HONEWHELL - HUGHES AIRCRAFT - IDM CONTROLS - ISA - K-TRON INSTITUTE - LOFA - LIEBEGAN - LOOP LLC - LUCAS BODY SYSTEMS - MCKEE FOODS - MILLTRONGCS - MILL

#### ZIMBABWE

TRIANGLE LIMITED

### **COMPANY MISSION**

"To provide our clients with measurable and significant productivity gains through excellence in cutting edge, practical engineering and technology training"